PHILIPPINE BIDDING DOCUMENTS

Procurement of INFRASTRUCTURE PROJECTS

Government of the Republic of the Philippines

PROPOSED REHABILITATION OF EXISTING UNDERPASS TRAVERSING ELLIPTICAL ROAD FROM QUEZON MEMORIAL CIRCLE TO COMMONWEALTH (WESTBOUND/PHILCOA) AT BARANGAY VASRA

Project number: 24-00066

Sixth Edition July 2020

Preface

These Philippine Bidding Documents (PBDs) for the procurement of Infrastructure Projects (hereinafter referred to also as the "Works") through Competitive Bidding have been prepared by the Government of the Philippines for use by all branches, agencies, departments, bureaus, offices, or instrumentalities of the government, including government-owned and/or-controlled corporations, government financial institutions, state universities and colleges, local government units, and autonomous regional government. The procedures and practices presented in this document have been developed through broad experience, and are for mandatory use in projects that are financed in whole or in part by the Government of the Philippines or any foreign government/foreign or international financing institution in accordance with the provisions of the 2016 revised Implementing Rules and Regulations (IRR) of Republic Act (RA) No. 9184.

The PBDs are intended as a model for admeasurements (unit prices or unit rates in a bill of quantities) types of contract, which are the most common in Works contracting.

The Bidding Documents shall clearly and adequately define, among others: (i) the objectives, scope, and expected outputs and/or results of the proposed contract; (ii) the eligibility requirements of Bidders; (iii) the expected contract duration; and (iv)the obligations, duties, and/or functions of the winning Bidder.

Care should be taken to check the relevance of the provisions of the PBDs against the requirements of the specific Works to be procured. If duplication of a subject is inevitable in other sections of the document prepared by the Procuring Entity, care must be exercised to avoid contradictions between clauses dealing with the same matter.

Moreover, each section is prepared with notes intended only as information for the Procuring Entity or the person drafting the Bidding Documents. They shall not be included in the final documents. The following general directions should be observed when using the documents:

- a. All the documents listed in the Table of Contents are normally required for the procurement of Infrastructure Projects. However, they should be adapted as necessary to the circumstances of the particular Project.
- b. Specific details, such as the "name of the Procuring Entity" and "address for bid submission," should be furnished in the Instructions to Bidders, Bid Data Sheet, and Special Conditions of Contract. The final documents should contain neither blank spaces nor options.
- c. This Preface and the footnotes or notes in italics included in the Invitation to Bid, BDS, General Conditions of Contract, Special Conditions of Contract, Specifications, Drawings, and Bill of Quantities are not part of the text of the final document, although they contain instructions that the Procuring Entity should strictly follow.
- d. The cover should be modified as required to identify the Bidding Documents as to the names of the Project, Contract, and Procuring Entity, in addition to date of issue.

- e. Modifications for specific Procurement Project details should be provided in the Special Conditions of Contract as amendments to the Conditions of Contract. For easy completion, whenever reference has to be made to specific clauses in the Bid Data Sheet or Special Conditions of Contract, these terms shall be printed in bold typeface on Sections I (Instructions to Bidders) and III (General Conditions of Contract), respectively.
- f. For guidelines on the use of Bidding Forms and the procurement of Foreign-Assisted Projects, these will be covered by a separate issuance of the Government Procurement Policy Board.

TABLE OF CONTENTS

GLOSS	ARY OF TERMS, ABBREVIATIONS, AND ACRONYMS	5
SECTIO	ON I. INVITATION TO BID	8
SECTIO	ON II. INSTRUCTIONS TO BIDDERS	9
1.	Scope of Bid	10
2.	Funding Information	10
3.	Bidding Requirements	10
4.	Corrupt, Fraudulent, Collusive, Coercive, and Obstructive Practices	10
5.	Eligible Bidders	11
6.	Origin of Associated Goods	11
7.	Subcontracts	11
8.	Pre-Bid Conference	12
9.	Clarification and Amendment of Bidding Documents	12
10.	Documents Comprising the Bid: Eligibility and Technical Components	12
11.	Documents Comprising the Bid: Financial Component	13
12.	Alternative Bids	13
13.	Bid Prices	13
14.	Bid and Payment Currencies	13
15.	Bid Security	14
16.	Sealing and Marking of Bids	14
17.	Deadline for Submission of Bids	14
18.	Opening and Preliminary Examination of Bids	14
19.	Detailed Evaluation and Comparison of Bids	14
20.	Post Qualification	15
21.	Signing of the Contract	15
SECTIO	ON III. BID DATA SHEET	16
SECTIO	ON IV. GENERAL CONDITIONS OF CONTRACT	19
1.	Scope of Contract	20
2.	Sectional Completion of Works	20
3.	Possession of Site	20
4.	The Contractor's Obligations	20

	5.	Performance Security	20
	6.	Site Investigation Reports	21
	7.	Warranty	21
	8.	Liability of the Contractor	21
	9.	Termination for Other Causes	21
	10.	Dayworks	21
	11.	Program of Work	22
	12.	Instructions, Inspections and Audits	22
	13.	Advance Payment	22
	14.	Progress Payments	22
	15.	Operating and Maintenance Manuals	22
SE	CTIO	N V. SPECIAL CONDITIONS OF CONTRACT	24
SE	CTIO	N VI. SPECIFICATIONS	26
SE	CTIO	N VII. DRAWINGS	28
		N VIII. BILL OF QUANTITIES	
		N IX. CHECKLIST OF TECHNICAL AND FINANCIAL DOCUMENTS	

Glossary of Terms, Abbreviations, and Acronyms

ABC – Approved Budget for the Contract.

ARCC – Allowable Range of Contract Cost.

BAC – Bids and Awards Committee.

Bid – A signed offer or proposal to undertake a contract submitted by a bidder in response to and in consonance with the requirements of the bidding documents. Also referred to as *Proposal* and *Tender*. (2016 revised IRR, Section 5[c])

Bidder – Refers to a contractor, manufacturer, supplier, distributor and/or consultant who submits a bid in response to the requirements of the Bidding Documents. (2016 revised IRR, Section 5[d])

Bidding Documents – The documents issued by the Procuring Entity as the bases for bids, furnishing all information necessary for a prospective bidder to prepare a bid for the Goods, Infrastructure Projects, and/or Consulting Services required by the Procuring Entity. (2016 revised IRR, Section 5[e])

BIR – Bureau of Internal Revenue.

BSP – Bangko Sentral ng Pilipinas.

CDA – Cooperative Development Authority.

Consulting Services – Refer to services for Infrastructure Projects and other types of projects or activities of the GOP requiring adequate external technical and professional expertise that are beyond the capability and/or capacity of the GOP to undertake such as, but not limited to: (i) advisory and review services; (ii) pre-investment or feasibility studies; (iii) design; (iv) construction supervision; (v) management and related services; and (vi) other technical services or special studies. (2016 revised IRR, Section 5[i])

Contract – Refers to the agreement entered into between the Procuring Entity and the Supplier or Manufacturer or Distributor or Service Provider for procurement of Goods and Services; Contractor for Procurement of Infrastructure Projects; or Consultant or Consulting Firm for Procurement of Consulting Services; as the case may be, as recorded in the Contract Form signed by the parties, including all attachments and appendices thereto and all documents incorporated by reference therein.

Contractor – is a natural or juridical entity whose proposal was accepted by the Procuring Entity and to whom the Contract to execute the Work was awarded. Contractor as used in these Bidding Documents may likewise refer to a supplier, distributor, manufacturer, or consultant.

CPI – Consumer Price Index.

DOLE – Department of Labor and Employment.

DTI – Department of Trade and Industry.

Foreign-funded Procurement or Foreign-Assisted Project – Refers to procurement whose funding source is from a foreign government, foreign or international financing institution as specified in the Treaty or International or Executive Agreement. (2016 revised IRR, Section 5[b]).

GFI – Government Financial Institution.

GOCC – Government-owned and/or –controlled corporation.

Goods – Refer to all items, supplies, materials and general support services, except Consulting Services and Infrastructure Projects, which may be needed in the transaction of public businesses or in the pursuit of any government undertaking, project or activity, whether in the nature of equipment, furniture, stationery, materials for construction, or personal property of any kind, including non-personal or contractual services such as the repair and maintenance of equipment and furniture, as well as trucking, hauling, janitorial, security, and related or analogous services, as well as procurement of materials and supplies provided by the Procuring Entity for such services. The term "related" or "analogous services" shall include, but is not limited to, lease or purchase of office space, media advertisements, health maintenance services, and other services essential to the operation of the Procuring Entity. (2016 revised IRR, Section 5[r])

GOP – Government of the Philippines.

Infrastructure Projects – Include the construction, improvement, rehabilitation, demolition, repair, restoration or maintenance of roads and bridges, railways, airports, seaports, communication facilities, civil works components of information technology projects, irrigation, flood control and drainage, water supply, sanitation, sewerage and solid waste management systems, shore protection, energy/power and electrification facilities, national buildings, school buildings, hospital buildings, and other related construction projects of the government. Also referred to as *civil works or works*. (2016 revised IRR, Section 5[u])

LGUs - Local Government Units.

NFCC - Net Financial Contracting Capacity.

NGA – National Government Agency.

PCAB – Philippine Contractors Accreditation Board.

PhilGEPS - Philippine Government Electronic Procurement System.

Procurement Project – refers to a specific or identified procurement covering goods, infrastructure project or consulting services. A Procurement Project shall be described, detailed, and scheduled in the Project Procurement Management Plan prepared by the agency which shall be consolidated in the procuring entity's Annual Procurement Plan. (GPPB Circular No. 06-2019 dated 17 July 2019)

PSA – Philippine Statistics Authority.

SEC – Securities and Exchange Commission.

SLCC – Single Largest Completed Contract.

UN – United Nations.

Section I. Invitation to Bid

Notes on the Invitation to Bid

The Invitation to Bid (IB) provides information that enables potential Bidders to decide whether to participate in the procurement at hand. The IB shall be posted in accordance with Section 21.2 of the 2016 revised IRR of RA No. 9184.

Apart from the essential items listed in the Bidding Documents, the IB should also indicate the following:

- a. The date of availability of the Bidding Documents, which shall be from the time the IB is first advertised/posted until the deadline for the submission and receipt of bids;
- b. The place where the Bidding Documents may be acquired or the website where it may be downloaded;
- c. The deadline for the submission and receipt of bids; and
- d. Any important bid evaluation criteria.

The IB should be incorporated into the Bidding Documents. The information contained in the IB must conform to the Bidding Documents and in particular to the relevant information in the Bid Data Sheet.



REPUBLIC OF THE PHILIPPINES QUEZON CITY GOVERNMENT



BIDS AND AWARDS COMMITTEE FOR INFRASTRUCTURE & CONSULTANCY

2rd floor, Finance Building, Procurement Department, Quezon City Hall Complex, Elliptical Road, Quezon City

May 7, 2024

Invitation to Bid

No.	Project No.	Project Name	Location	Amount	Durati on Cal. Days	Office	Source Fund
Buil	ding – S	mall B					
1	24- 00060	Proposed Rehabilitation of Esteban Abada Elementary School	Veterans Village	3,569,114.61	90	Engineering Department	Special Education Fund (Local School Board)
2	24- 00061	Proposed Rehabilitation of Water Supply and Comfort Room at Betty Go-Belmonte Elementary School in Barangay Doña Imelda	Doña Imelda	5,946,372.21	60	Engineering Department	Special Education Fund (Local School Board)
3	24- 00062	Proposed Construction of Fire Exits and Rehabilitation of SB Building at Bagbag Elementary School	Sauyo	6,430,899.38	120	Engineering Department	Special Education Fund (Local School Board)
4	24- 00063	Proposed Upgrading of Electrical System and Water System at Sta. Lucia Senior High School	Sta. Lucia	10,327,969.92	120	Engineering Department	Special Education Fund (Local School Board)
5	24- 00064	Proposed Rehabilitation of Tandang Sora National High School at Barangay Tandang Sora	Tandang Sora	14,158,808.37	90	Engineering Department	Special Education Fund (Local School Board)
6	24- 00065	Proposed Rehabilitation of Quezon City Jail Female Dormitory at Camp Karingal in Barangay Botocan	Botocan	28,777,514.96	240	Engineering Department	Engineering
Bui	lding – N	fedium A					
7	24- 00066	Proposed Rehabilitation of Existing Underpass Traversing Elliptical Road from Quezon Memorial Circle to Commonwealth (West Bound/Philcoa) at Barangay Vasra	Vasra	32,241,894.87	210	Engineering Department	20% Community Development Fund
Flo	od Contr	rol – Small B					
8	24- 00067	Proposed Construction of Reinforced Concrete Canal (Sta. 0+000 to 0+169) at NIA Village in Barangay Tandang Sora	Tandang Sora	35,119,100.30	150	Engineering Department	Local Disaster Risk Reduction and Management Fund
9	24- 00068	Proposed Construction of Detention Basin and Covered Court at Palmera Homes Phase 3 in Barangay Sta. Monica	Sta. Monica	42,057,322.73	300	Engineering Department	Local Disaster Risk Reduction and Management Fund

10	24- 00069	Proposed Construction of a Combined Detention Basin and Rainwater Harvesting System at Gloria 2 Covered Basketball Court	Tandang Sora	49,930,629.44	330	Engineering Department	Local Disaster Risk Reduction and Management Fund
Roa	d – Sma	II B					
11	24- 00070	Proposed Rehabilitation of Road and Drainage at Windsor Street (Don Jose Avenue to Peacock Street) and Peacock Street (Windsor Street to Creek) in Barangay Fairview	Fairview	22,903,398.06	180	Engineering Department	20% Community Development Fund
12	24- 00036B	Proposed Rehabilitation of Road and Drainage at Amsterdam, Algiers and Aberdeen Street at Palmera Homes IV Subdivision in Barangay Sta. Monica	Sta. Monica	23,597,188.54	60	Engineering Department	20% Community Development Fund

- The QUEZON CITY LOCAL GOVERNMENT, through funding source of various years intends to
 apply the sum stated above being the Approved Budget for the Contract (ABC) to payments under the
 contract for the above stated Projects. Bids received in excess of the ABC shall be automatically
 rejected at bid opening.
- The QUEZON CITY LOCAL GOVERNMENT now invites bids for the above Procurement Project.
 Completion of the Works is required as stated above. Bidders should have completed a contract similar
 to the Project. The description of an eligible bidder is contained in the Bidding Documents, particularly,
 in Section II (Instructions to Bidders).
- Bidding will be conducted through open competitive bidding procedures using non-discretionary "pass/fail" criterion as specified in the 2016 revised Implementing Rules and Regulations (IRR) of Republic Act (RA) No. 9184.
- Interested bidders may obtain further information from QUEZON CITY LOCAL GOVERNMENT BAC Secretariat and inspect the Bidding Documents at the address given below weekdays from 8:00 am. – 5:00 p.m.
- 5. A complete set of Bidding Documents may be acquired by interested bidders on 15 May 2024 (Wednesday) from given address and website/s below and upon payment of a non-refundable fee for the Bidding Documents, pursuant to the latest Guidelines issued by the GPPB. The Procuring Entity shall allow the bidder to present its proof of payment for the fees presented in person.

STANDARD RATES:

Approved Budget for the Contract	Maximum Cost of Bidding Documents (in Philippine Peso)		
More than 500,000 up to 1 Million	1,000.00		
More than 1 Million up to 5 Million	5,000.00		
More than 5 Million up to 10 Million	10,000.00		
More than 10 Million up to 50 Million	25,000.00		
More than 50 Million up to 500 Million	50,000.00		
More than 500 Million	75,000.00		

The following are the requirements for purchase of Bidding Documents;

- PhilGEPS Registration Certificate (Platinum 3 Pages)
- 2. Document Request List (DRL)
- 3. Authorization to purchase bidding documents
 - 3.1 Secretary's Certificate (for corporation)
 - 3.2 Special Power of Attorney (for sole proprietorship)
- Notarized Joint Venture Agreement (if applicable)
- 5. Letter of Intent

It must be duly received by the BAC Secretariat at 2rd Floor, Procurement Department, Finance Building, Quezon City Hall Compound.

 The QC- BAC- INFRASTRUCTURE & CONSULTANCY will hold a Pre-Bid Conference¹ on May 24 2024 at 10:00 AM at 2nd Floor, Procurement Department-Bidding Room, Finance Building, Quezon City Hall Compound or we encourage the prospective bidders to join through our Virtual Conference (ZOOM APP) which shall be open to prospective bidders.

Virtual Conference (ZOOM APP)

Meeting ID: 854 9489 0133

Password: 273320

- Bids must be duly received by the BAC Secretariat through manual submission at the office address as indicated below, on or before June 6, 2024 – 9:00 AM. Late bids shall not be accepted.
- All bids must be accompanied by a bid security in any of the acceptable forms and in the amount stated in ITB Clause 16.
- Bid opening shall be on June 6, 2024 10:00 AM at 2nd Floor, Procurement Department-Bidding Room, Finance Building, Quezon City Hall Compound and/or via Zoom. Bids will be opened in the presence of the bidders' representatives who choose to attend the activity.

Virtual Conference (ZOOM APP)

Meeting ID: 810 3646 5257

Password: 201522

- 10. The Quezon City Local Government reserves the right to reject any and all bids, declare a failure of bidding, or not award the contract at any time prior to contract award in accordance e with Sections 35.6 and 41 of the 2016 revised Implementing Rules and Regulations (IRR) of RA No. 9184, without thereby incurring any liability to the affected bidder or bidders.
- 11. For further information, please refer to:

ATTY, DOMINIC B. GARCIA

OIC, Procurement Department 2nd Floor, Procurement Department, Finance Building, Quezon City Hall Compound Elliptical Road, Barangay Central Diliman, Quezon City, Tel. No. (02)8988-4242 loc. 8506/8710 Email Add: bacinfra.procurement@quezoncity.gov.ph

Website: www.quezoncity.gov.ph

12. You may visit the following websites:

For downloading of Bidding Documents: https://quezoncity.gov.ph/public-notices/procurement/

By:

ARCH. LUCILLE H. CHUA, fuap, pien/ Chairperson, BAC-Infra and Consultancy/

May be defeted in case the ABC is less than One Million Pesos (PhP1,000,000) where the Procuring Entity may not hold a pre-bid conference.

Section II. Instructions to Bidders

Notes on the Instructions to Bidders

This Section on the Instruction to Bidders (ITB) provides the information necessary for bidders to prepare responsive bids, in accordance with the requirements of the Procuring Entity. It also provides information on bid submission, eligibility check, opening and evaluation of bids, post-qualification, and on the award of contract.

1. Scope of Bid

The Procuring Entity, Quezon City Government invites Bids for the PROPOSED REHABILITATION OF EXISTING UNDERPASS TRAVERSING ELLIPTICAL ROAD FROM QUEZON MEMORIAL CIRCLE TO COMMONWEALTH (WESTBOUND/PHILCOA) AT BARANGAY VASRA, with Project Identification Number 24-00066.

[Note: The Project Identification Number is assigned by the Procuring Entity based on its own coding scheme and is not the same as the PhilGEPS reference number, which is generated after the posting of the bid opportunity on the PhilGEPS website.]

The Procurement Project (referred to herein as "Project") is for the construction of Works, as described in Section VI (Specifications).

2. Funding Information

- 2.1. The GOP through the source of funding as indicated below for 2024 in the amount of Thirty-Two Million Two Hundred Forty-One Thousand Eight Hundred Ninety-Four Pesos and 87/100 Ctvs. (P 32,241,894.87).
- 2.2. The source of funding is:
 - a. LGUs, the Annual or Supplemental Budget, as approved by the Sanggunian.

3. Bidding Requirements

The Bidding for the Project shall be governed by all the provisions of RA No. 9184 and its 2016 revised IRR, including its Generic Procurement Manual and associated policies, rules and regulations as the primary source thereof, while the herein clauses shall serve as the secondary source thereof.

Any amendments made to the IRR and other GPPB issuances shall be applicable only to the ongoing posting, advertisement, or invitation to bid by the BAC through the issuance of a supplemental or bid bulletin.

The Bidder, by the act of submitting its Bid, shall be deemed to have inspected the site, determined the general characteristics of the contracted Works and the conditions for this Project, such as the location and the nature of the work; (b) climatic conditions; (c) transportation facilities; (c) nature and condition of the terrain, geological conditions at the site communication facilities, requirements, location and availability of construction aggregates and other materials, labor, water, electric power and access roads; and (d) other factors that may affect the cost, duration and execution or implementation of the contract, project, or work and examine all instructions, forms, terms, and project requirements in the Bidding Documents.

4. Corrupt, Fraudulent, Collusive, Coercive, and Obstructive Practices

The Procuring Entity, as well as the Bidders and Contractors, shall observe the highest standard of ethics during the procurement and execution of the contract. They or through an agent shall not engage in corrupt, fraudulent, collusive, coercive, and obstructive practices defined under Annex "I" of the 2016 revised IRR of RA No. 9184 or other integrity violations in competing for the Project.

5. Eligible Bidders

- 5.1. Only Bids of Bidders found to be legally, technically, and financially capable will be evaluated.
- 5.2. The Bidder must have an experience of having completed a Single Largest Completed Contract (SLCC) that is similar to this Project, equivalent to at least fifty percent (50%) of the ABC adjusted, if necessary, by the Bidder to current prices using the PSA's CPI, except under conditions provided for in Section 23.4.2.4 of the 2016 revised IRR of RA No. 9184.

A contract is considered to be "similar" to the contract to be bid if it has the major categories of work stated in the **BDS**.

- 5.3. For Foreign-funded Procurement, the Procuring Entity and the foreign government/foreign or international financing institution may agree on another track record requirement, as specified in the Bidding Document prepared for this purpose.
- 5.4. The Bidders shall comply with the eligibility criteria under Section 23.4.2 of the 2016 IRR of RA No. 9184.

6. Origin of Associated Goods

There is no restriction on the origin of Goods other than those prohibited by a decision of the UN Security Council taken under Chapter VII of the Charter of the UN.

7. Subcontracts

7.1. The Bidder may subcontract portions of the Project to the extent allowed by the Procuring Entity as stated herein, but in no case more than fifty percent (50%) of the Project.

The Procuring Entity has prescribed that:

a. Subcontracting is not allowed.

7.1. [If Procuring Entity has determined that subcontracting is allowed during the bidding, state:] The Bidder must submit together with its Bid the documentary requirements of the subcontractor(s) complying with the eligibility criterial stated in ITB Clause 5 in accordance with Section 23.4 of the 2016 revised IRR of RA No. 9184 pursuant to Section 23.1 thereof.

- 7.2. [If subcontracting is allowed during the contract implementation stage, state:] The Supplier may identify its subcontractor during the contract implementation stage. Subcontractors identified during the bidding may be changed during the implementation of this Contract. Subcontractors must submit the documentary requirements under Section 23.1 of the 2016 revised IRR of RA No. 9184 and comply with the eligibility criteria specified in ITB Clause 5 to the implementing or end-user unit.
- 7.3. Subcontracting of any portion of the Project does not relieve the Contractor of any liability or obligation under the Contract. The Supplier will be responsible for the acts, defaults, and negligence of any subcontractor, its agents, servants, or workmen as fully as if these were the Contractor's own acts, defaults, or negligence, or those of its agents, servants, or workmen.

8. Pre-Bid Conference

The Procuring Entity will hold a pre-bid conference for this Project on the specified date and time and either at its physical address on May 24, 2024 at 10:00 AM at 2nd Floor, Procurement Department-Bidding Room, Finance Building, Quezon City Hall Compound and/or we encourage the prospective bidders to join through our Virtual Conference (ZOOM APP) Meeting ID: 854 9489 0133 Password: 273320

9. Clarification and Amendment of Bidding Documents

Prospective bidders may request for clarification on and/or interpretation of any part of the Bidding Documents. Such requests must be in writing and received by the Procuring Entity, either at its given address or through electronic mail indicated in the **IB**, at least ten (10) calendar days before the deadline set for the submission and receipt of Bids.

10. Documents Comprising the Bid: Eligibility and Technical Components

- 10.1. The first envelope shall contain the eligibility and technical documents of the Bid as specified in **Section IX. Checklist of Technical and Financial Documents**.
- 10.2. If the eligibility requirements or statements, the bids, and all other documents for submission to the BAC are in foreign language other than English, it must be accompanied by a translation in English, which shall be authenticated by the appropriate Philippine foreign service establishment, post, or the equivalent office having jurisdiction over the foreign bidder's affairs in the Philippines. For Contracting Parties to the Apostille Convention, only the translated documents shall be authenticated through an apostille pursuant to GPPB Resolution No. 13-2019 dated 23 May 2019. The English translation shall govern, for purposes of interpretation of the bid.
- 10.3. A valid PCAB License is required, and in case of joint ventures, a valid special PCAB License, and registration for the type and cost of the contract for this

Project. Any additional type of Contractor license or permit shall be indicated in the **BDS**.

- 10.4. A List of Contractor's key personnel (e.g., Project Manager, Project Engineers, Materials Engineers, and Foremen) assigned to the contract to be bid, with their complete qualification and experience data shall be provided. These key personnel must meet the required minimum years of experience set in the **BDS**.
- 10.5. A List of Contractor's major equipment units, which are owned, leased, and/or under purchase agreements, supported by proof of ownership, certification of availability of equipment from the equipment lessor/vendor for the duration of the project, as the case may be, must meet the minimum requirements for the contract set in the **BDS**.

11. Documents Comprising the Bid: Financial Component

- 11.1. The second bid envelope shall contain the financial documents for the Bid as specified in **Section IX. Checklist of Technical and Financial Documents**.
- 11.2. Any bid exceeding the ABC indicated in paragraph 1 of the **IB** shall not be accepted.
- 11.3. For Foreign-funded procurement, a ceiling may be applied to bid prices provided the conditions are met under Section 31.2 of the 2016 revised IRR of RA No. 9184.

12. Alternative Bids

Bidders shall submit offers that comply with the requirements of the Bidding Documents, including the basic technical design as indicated in the drawings and specifications. Unless there is a value engineering clause in the **BDS**, alternative Bids shall not be accepted.

13. Bid Prices

All bid prices for the given scope of work in the Project as awarded shall be considered as fixed prices, and therefore not subject to price escalation during contract implementation, except under extraordinary circumstances as determined by the NEDA and approved by the GPPB pursuant to the revised Guidelines for Contract Price Escalation guidelines.

14. Bid and Payment Currencies

14.1. Bid prices may be quoted in the local currency or tradeable currency accepted by the BSP at the discretion of the Bidder. However, for purposes of bid evaluation, Bids denominated in foreign currencies shall be converted to Philippine currency based on the exchange rate as published in the BSP reference rate bulletin on the day of the bid opening.

- 14.2. Payment of the contract price shall be made in:
 - a. Philippine Pesos.

15. Bid Security

- 15.1. The Bidder shall submit a Bid Securing Declaration or any form of Bid Security in the amount indicated in the **BDS**, which shall be not less than the percentage of the ABC in accordance with the schedule in the **BDS**.
- 15.2. The Bid and bid security in no case shall exceed One Hundred Twenty (120) calendar days from the date of opening of bids, unless duly extended by the bidder upon the request of the Head of the Procuring Entity (HoPE) of the Quezon City Local Government. Any bid not accompanied by an acceptable bid security shall be rejected by the Procuring Entity as non-responsive.

16. Sealing and Marking of Bids

Each Bidder shall submit one copy of the first and second components of its Bid.

The Procuring Entity may request additional hard copies and/or electronic copies of the Bid. However, failure of the Bidders to comply with the said request shall not be a ground for disqualification.

If the Procuring Entity allows the submission of bids through online submission to the given website or any other electronic means, the Bidder shall submit an electronic copy of its Bid, which must be digitally signed. An electronic copy that cannot be opened or is corrupted shall be considered non-responsive and, thus, automatically disqualified.

17. Deadline for Submission of Bids

The Bidders shall submit on the specified date and time and either at its physical address or through online submission as indicated in paragraph 5 of the IB.

18. Opening and Preliminary Examination of Bids

18.1. The BAC shall open the Bids in public at the time, on the date, and at the place specified in paragraph 9 of the **IB**. The Bidders' representatives who are present shall sign a register evidencing their attendance. In case videoconferencing, webcasting or other similar technologies will be used, attendance of participants shall likewise be recorded by the BAC Secretariat.

In case the Bids cannot be opened as scheduled due to justifiable reasons, the rescheduling requirements under Section 29 of the 2016 revised IRR of RA No. 9184 shall prevail.

18.2. The preliminary examination of Bids shall be governed by Section 30 of the 2016 revised IRR of RA No. 9184.

19. Detailed Evaluation and Comparison of Bids

- 19.1. The Procuring Entity's BAC shall immediately conduct a detailed evaluation of all Bids rated "passed" using non-discretionary pass/fail criteria. The BAC shall consider the conditions in the evaluation of Bids under Section 32.2 of 2016 revised IRR of RA No. 9184.
- 19.2. If the Project allows partial bids, all Bids and combinations of Bids as indicated in the **BDS** shall be received by the same deadline and opened and evaluated simultaneously so as to determine the Bid or combination of Bids offering the lowest calculated cost to the Procuring Entity. Bid Security as required by **ITB** Clause 15 shall be submitted for each contract (lot) separately.
- 19.3. In all cases, the NFCC computation pursuant to Section 23.4.2.6 of the 2016 revised IRR of RA No. 9184 must be sufficient for the total of the ABCs for all the lots participated in by the prospective Bidder.

20. Post Qualification

Within a non-extendible period of five (5) calendar days from receipt by the Bidder of the notice from the BAC that it submitted the Lowest Calculated Bid, the Bidder shall submit its latest income and business tax returns filed and paid through the BIR Electronic Filing and Payment System (eFPS), and other appropriate licenses and permits required by law and stated in the **BDS**.

21. Signing of the Contract

The documents required in Section 37.2 of the 2016 revised IRR of RA No. 9184 shall form part of the Contract. Additional Contract documents are indicated in the **BDS**.

Section III. Bid Data Sheet

Notes on the Bid Data Sheet (BDS)

The Bid Data Sheet (BDS) consists of provisions that supplement, amend, or specify in detail, information, or requirements included in the ITB found in Section II, which are specific to each procurement.

This Section is intended to assist the Procuring Entity in providing the specific information in relation to corresponding clauses in the ITB and has to be prepared for each specific procurement.

The Procuring Entity should specify in the BDS information and requirements specific to the circumstances of the Procuring Entity, the processing of the procurement, and the bid evaluation criteria that will apply to the Bids. In preparing the BDS, the following aspects should be checked:

- a. Information that specifies and complements provisions of the ITB must be incorporated.
- b. Amendments and/or supplements, if any, to provisions of the ITB as necessitated by the circumstances of the specific procurement, must also be incorporated.

Bid Data Sheet

ITB Clause			
5.2	For this purpose, similar contracts shall refer to contracts which have the same major categories of work.		
7.1	Subcontracting is not allowed.		
7.1	Subcontracting is not anowed.		
10.3	No additional contractor license or permit is required		
	In addition, eligible bidders shall q	ualify or comply	with the following:
	1. Bidders with valid Philippine Cor	ntractors Accred	itation Board (PCAB)
	Туре		
	Building - Medium A		
10.4	The minimum work experience	requirements for	or key personnel are the
	following: Query	ral Experience	Relevant Experience
	Qnty. Key Personnel Gener	rai Experience	Relevant Experience
	1 Project Manager	3 years	3 years
	1 Project-In-Charge (Project	3 years	3 years
	Engineer)	_	_
	1 General Foreman	3 years	3 years
	1 Trade Engineers/Leadman for Civil Works	-	3 years
	1 Trade Engineers/Leadman for Electrical Works	3 years	3 years
	1 Trade Engineers/Leadman for Mechanical Works	3 years	3 years
	1 Safety Officer	3 years	3 years
	1 DPWH duly acrredited Materials/QA/QC Engineer	3 years	3 years
	1 Cost Engineer/Project	3 years	3 years
	Scheduler 1 Surveyor	3 years	3 years
	In addition, the bidder must execute an affidavit of undertaking duly		
	notarized stating that the foregoing personnel shall perform work exclusively		
	for the project until its completion. Please see attached bid forms.		
10.5	The minimum major equipment requipment	uirements are the	e following:
	Equipment	Capacity	Number of Units
	Dump Truck	12 cu. yard	2
	Welding Machine	500 amp	2
	Plate Compactor	5 hp	1
	Backhoe	0.80 cu. m.	1
	Backhoe with Breaker	0.80 cu. m.	2

	Truck Mounted Crane 41-	45mt 1
	One Bagger Mixer	1
	Concrete Vibrator	2
	Bar Cutter	1
	Bar Bender	1
	Grinder	1
	Pumpcrete	1
	Air Compressor with 2 Jack	2
	Hammer	_
	Cutting Outfit	2
	Chipping Gun	2
		2
	In addition, the bidder must execute	an affidavit of undertaking duly
	notarized stating that the foregoing equi	
	the project until its completion. Please see	
12	[Insert Value Engineering clause if allowe	*
		,
15.1	The bid security shall be in the form of a B	id Securing Declaration with project
	number, or any of the following forms and	amounts:
	a) The amount of not less than Php 64	4,837.90 or equivalent to two percent
	(2%) of ABC if bid security is in ca	ash, cashier's/manager's check, bank
	draft/guarantee or irrevocable letter	r of credit; or
	b) The amount of not less than Php	1,612,094.74 or equivalent to five
	percent (5%) of ABC if bid security	y is in Surety Bond.
19.2	Partial bid is not allowed. The infrastruct	ure project is packaged in a single lot
	and the lot shall not be divided into su	ab-lots for the purpose of bidding,
	evaluation, and contract award.	
20	No additional requirement.	
21	Additional Contract Documents relevan	t to the Project as required:
	1. Construction Schedule and S-curve,	
	2. Manpower Schedule,	
	3. Construction Methods,	
	4. Equipment Utilization Schedule,	
	5. PERT/CPM or other acceptable too	ols of project scheduling, shall be
	included in the submission of Technical	Proposal.

Section IV. General Conditions of Contract

Notes on the General Conditions of Contract

The General Conditions of Contract (GCC) in this Section, read in conjunction with the Special Conditions of Contract in Section V and other documents listed therein, should be a complete document expressing all the rights and obligations of the parties.

Matters governing performance of the Contractor, payments under the contract, or matters affecting the risks, rights, and obligations of the parties under the contract are included in the GCC and Special Conditions of Contract.

Any complementary information, which may be needed, shall be introduced only through the Special Conditions of Contract.

1. Scope of Contract

This Contract shall include all such items, although not specifically mentioned, that can be reasonably inferred as being required for its completion as if such items were expressly mentioned herein. All the provisions of RA No. 9184 and its 2016 revised IRR, including the Generic Procurement Manual, and associated issuances, constitute the primary source for the terms and conditions of the Contract, and thus, applicable in contract implementation. Herein clauses shall serve as the secondary source for the terms and conditions of the Contract.

This is without prejudice to Sections 74.1 and 74.2 of the 2016 revised IRR of RA No. 9184 allowing the GPPB to amend the IRR, which shall be applied to all procurement activities, the advertisement, posting, or invitation of which were issued after the effectivity of the said amendment.

2. Sectional Completion of Works

If sectional completion is specified in the **Special Conditions of Contract (SCC)**, references in the Conditions of Contract to the Works, the Completion Date, and the Intended Completion Date shall apply to any Section of the Works (other than references to the Completion Date and Intended Completion Date for the whole of the Works).

3. Possession of Site

- 3.1 The Procuring Entity shall give possession of all or parts of the Site to the Contractor based on the schedule of delivery indicated in the SCC, which corresponds to the execution of the Works. If the Contractor suffers delay or incurs cost from failure on the part of the Procuring Entity to give possession in accordance with the terms of this clause, the Procuring Entity's Representative shall give the Contractor a Contract Time Extension and certify such sum as fair to cover the cost incurred, which sum shall be paid by Procuring Entity.
 - 3.2 If possession of a portion is not given by the above date, the Procuring Entity will be deemed to have delayed the start of the relevant activities. The resulting adjustments in contract time to address such delay may be addressed through contract extension provided under Annex "E" of the 2016 revised IRR of RA No. 9184.

4. The Contractor's Obligations

The Contractor shall employ the key personnel named in the Schedule of Key Personnel indicating their designation, in accordance with **ITB** Clause 10.3 and specified in the **BDS**, to carry out the supervision of the Works.

The Procuring Entity will approve any proposed replacement of key personnel only if their relevant qualifications and abilities are equal to or better than those of the personnel listed in the Schedule.

5. Performance Security

- 5.1. Within ten (10) calendar days from receipt of the Notice of Award from the Procuring Entity but in no case later than the signing of the contract by both parties, the successful Bidder shall furnish the performance security in any of the forms prescribed in Section 39 of the 2016 revised IRR.
- 5.2. The Contractor, by entering into the Contract with the Procuring Entity, acknowledges the right of the Procuring Entity to institute action pursuant to RA No. 3688 against any subcontractor be they an individual, firm, partnership, corporation, or association supplying the Contractor with labor, materials and/or equipment for the performance of this Contract.

6. Site Investigation Reports

The Contractor, in preparing the Bid, shall rely on any Site Investigation Reports referred to in the SCC supplemented by any information obtained by the Contractor.

7. Warranty

- 7.1. In case the Contractor fails to undertake the repair works under Section 62.2.2 of the 2016 revised IRR, the Procuring Entity shall forfeit its performance security, subject its property(ies) to attachment or garnishment proceedings, and perpetually disqualify it from participating in any public bidding. All payables of the GOP in his favor shall be offset to recover the costs.
- 7.2. The warranty against Structural Defects/Failures, except that occasioned-on force majeure, shall cover the period from the date of issuance of the Certificate of Final Acceptance by the Procuring Entity. Specific duration of the warranty is found in the SCC.

8. Liability of the Contractor

Subject to additional provisions, if any, set forth in the SCC, the Contractor's liability under this Contract shall be as provided by the laws of the Republic of the Philippines.

If the Contractor is a joint venture, all partners to the joint venture shall be jointly and severally liable to the Procuring Entity.

9. Termination for Other Causes

Contract termination shall be initiated in case it is determined *prima facie* by the Procuring Entity that the Contractor has engaged, before, or during the implementation of the contract, in unlawful deeds and behaviors relative to contract acquisition and implementation, such as, but not limited to corrupt, fraudulent, collusive, coercive, and obstructive practices as stated in **ITB** Clause 4.

10. Dayworks

Subject to the guidelines on Variation Order in Annex "E" of the 2016 revised IRR of RA No. 9184, and if applicable as indicated in the SCC, the Dayworks rates in the Contractor's Bid shall be used for small additional amounts of work only when the Procuring Entity's Representative has given written instructions in advance for additional work to be paid for in that way.

11. Program of Work

- 11.1. The Contractor shall submit to the Procuring Entity's Representative for approval the said Program of Work showing the general methods, arrangements, order, and timing for all the activities in the Works. The submissions of the Program of Work are indicated in the SCC.
- 11.2. The Contractor shall submit to the Procuring Entity's Representative for approval an updated Program of Work at intervals no longer than the period stated in the SCC. If the Contractor does not submit an updated Program of Work within this period, the Procuring Entity's Representative may withhold the amount stated in the SCC from the next payment certificate and continue to withhold this amount until the next payment after the date on which the overdue Program of Work has been submitted.

12. Instructions, Inspections and Audits

The Contractor shall permit the GOP or the Procuring Entity to inspect the Contractor's accounts and records relating to the performance of the Contractor and to have them audited by auditors of the GOP or the Procuring Entity, as may be required.

13. Advance Payment

The Procuring Entity shall, upon a written request of the Contractor which shall be submitted as a Contract document, make an advance payment to the Contractor in an amount not exceeding fifteen percent (15%) of the total contract price, to be made in lump sum, or at the most two installments according to a schedule specified in the SCC, subject to the requirements in Annex "E" of the 2016 revised IRR of RA No. 9184.

14. Progress Payments

The Contractor may submit a request for payment for Work accomplished. Such requests for payment shall be verified and certified by the Procuring Entity's Representative/Project Engineer. Except as otherwise stipulated in the SCC, materials and equipment delivered on the site but not completely put in place shall not be included for payment.

15. Operating and Maintenance Manuals

15.1. If required, the Contractor will provide "as built" Drawings and/or operating and maintenance manuals as specified in the SCC.

15.2. If the Contractor does not provide the Drawings and/or manuals by the dates stated above, or they do not receive the Procuring Entity's Representative's approval, the Procuring Entity's Representative may withhold the amount stated in the SCC from payments due to the Contractor.

Section V. Special Conditions of Contract

Notes on the Special Conditions of Contract

Similar to the BDS, the clauses in this Section are intended to assist the Procuring Entity in providing contract-specific information in relation to corresponding clauses in the GCC found in Section IV.

The Special Conditions of Contract (SCC) complement the GCC, specifying contractual requirements linked to the special circumstances of the Procuring Entity, the Procuring Entity's country, the sector, and the Works procured. In preparing this Section, the following aspects should be checked:

- a. Information that complements provisions of the GCC must be incorporated.
- b. Amendments and/or supplements to provisions of the GCC as necessitated by the circumstances of the specific purchase, must also be incorporated.

However, no special condition which defeats or negates the general intent and purpose of the provisions of the GCC should be incorporated herein.

Special Conditions of Contract

GCC Clause	
2	Completion of work shall be within 210 calendar days.
4.1	The Procuring Entity shall give possession of all parts of the Site to the Contractor upon receipt of the Notice to Proceed.
6	The site investigation reports are: [list here the required site investigation reports.]
7.2	[Select one, delete the other.]
	[In case of permanent structures, such as buildings of types 4 and 5 as classified under the National Building Code of the Philippines and other structures made of steel, iron, or concrete which comply with relevant structural codes (e.g., DPWH Standard Specifications), such as, but not limited to, steel/concrete bridges, flyovers, aircraft movement areas, ports, dams, tunnels, filtration and treatment plants, sewerage systems, power plants, transmission and communication towers, railway system, and other similar permanent structures:] Fifteen (15) years.
	[In case of semi-permanent structures, such as buildings of types 1, 2, and 3 as classified under the National Building Code of the Philippines, concrete/asphalt roads, concrete river control, drainage, irrigation lined canals, river landing, deep wells, rock causeway, pedestrian overpass, and other similar semi-permanent structures:] Five (5) years.
	[In case of other structures, such as bailey and wooden bridges, shallow wells, spring developments, and other similar structures:] Two (2) years.
10	Dayworks are applicable at the rate shown in the Contractor's original Bid.
13	The amount of the advance payment is no more that fifteen percent (15%) of the Contract Price subject to approval by the HOPE and compliance with the conditions under RA 9184 and its IRR.
14	No further instructions.
15.1	The date by which operating and maintenance manuals are required is thirty (30) days The date by which "as built" drawings are required as part of final payment
15.2	The amount to be withheld for failing to produce "as built" drawings and/or operating and maintenance manuals by the date required is ten (10%) percent of the contract price.

Section VI. Specifications

Notes on Specifications

A set of precise and clear specifications is a prerequisite for Bidders to respond realistically and competitively to the requirements of the Procuring Entity without qualifying or conditioning their Bids. In the context of international competitive bidding, the specifications must be drafted to permit the widest possible competition and, at the same time, present a clear statement of the required standards of workmanship, materials, and performance of the goods and services to be procured. Only if this is done will the objectives of economy, efficiency, and fairness in procurement be realized, responsiveness of Bids be ensured, and the subsequent task of bid evaluation facilitated. The specifications should require that all goods and materials to be incorporated in the Works be new, unused, of the most recent or current models, and incorporate all recent improvements in design and materials unless provided otherwise in the Contract.

Samples of specifications from previous similar projects are useful in this respect. The use of metric units is mandatory. Most specifications are normally written specially by the Procuring Entity or its representative to suit the Works at hand. There is no standard set of Specifications for universal application in all sectors in all regions, but there are established principles and practices, which are reflected in these PBDs.

There are considerable advantages in standardizing General Specifications for repetitive Works in recognized public sectors, such as highways, ports, railways, urban housing, irrigation, and water supply, in the same country or region where similar conditions prevail. The General Specifications should cover all classes of workmanship, materials, and equipment commonly involved in construction, although not necessarily to be used in a particular Works Contract. Deletions or addenda should then adapt the General Specifications to the particular Works.

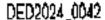
Care must be taken in drafting specifications to ensure that they are not restrictive. In the specification of standards for goods, materials, and workmanship, recognized international standards should be used as much as possible. Where other particular standards are used, whether national standards or other standards, the specifications should state that goods, materials, and workmanship that meet other authoritative standards, and which ensure substantially equal or higher quality than the standards mentioned, will also be acceptable. The following clause may be inserted in the SCC.

Sample Clause: Equivalency of Standards and Codes

Wherever reference is made in the Contract to specific standards and codes to be met by the goods and materials to be furnished, and work performed or tested, the provisions of the latest current edition or revision of the relevant standards and codes in effect shall apply, unless otherwise expressly stated in the Contract. Where such standards and codes are national, or relate to a particular country or region, other authoritative standards that ensure a substantially equal or higher quality than the standards and codes specified will be accepted

subject to the Procuring Entity's Representative's prior review and written consent. Differences between the standards specified and the proposed alternative standards shall be fully described in writing by the Contractor and submitted to the Procuring Entity's Representative at least twenty-eight (28) days prior to the date when the Contractor desires the Procuring Entity's Representative's consent. In the event the Procuring Entity's Representative determines that such proposed deviations do not ensure substantially equal or higher quality, the Contractor shall comply with the standards specified in the documents.

These notes are intended only as information for the Procuring Entity or the person drafting the Bidding Documents. They should not be included in the final Bidding Documents.





Republic of the Philippines Quezon City

DEPARTMENT OF ENGINEERING

Givic Center Building B, Quezon City Half Compound, Elliptical Road
Ollimen, Central 1906 Ouezon City
Trankline: +63.2 8988 4242
E-mail address: engineering@quezoncity.gov.ph



PROJECT TITLE .

PROPOSED IMPROVEMENT OF EXISTING UNDERPASS TRAVERSING

ELLIPTICAL ROAD FROM QUEZON MEMORIAL CIRCLE TO

COMMONWEALTH (WESTBOUND / PHILCOA) AT BARANGAY VASRA

LOCATION:

BARANGAY VASRA, DISTRICT 1, QUEZON CITY

TECHNICAL SPECIFICATIONS

I. GENERAL REQUIREMENTS

- A. Comply with the current and existing laws, ordinances and applicable codes, rules and regulations, and standards. Any works performed contrary to the existing laws, rules and regulations, ordinances and standards without notice shall bear all cost arising therefrom
- B. Drawings, specifications, codes and standards are minimum requirements. Where requirements differ, the more stringent apply.
- C. Should there be any change(s) in drawings or specifications, it is required to comply with the governing regulations, notify the implementing agency.
- D. Photographs shall be taken as, when and where directed at intervals of not more than one month. The photographs shall be sufficient in number and location, to record the exact progress of the works. The photographs shall be retained and will become the property of the Government.
- E. Site verification / inspection shall be conducted to validate the scope of works. No extra compensation and extension of time shall be given due to negligence or inadvertence.
- The quality of materials shall be of the best grade of their respective kinds for the purpose. The work shall also be performed in the best and most capable manner in sinct accordance with requirements of the plans and details. All materials not conforming to the requirements of these specifications shall be considered as defective.
- G. All equipment and installations shall meet or exceed minimum requirements of the standards and codes.
- H Mobilization and Demobilization (if applicable)
 - Mobilization shall include all activities and related costs for transportation of personnel, equipment, and operating supplies to the site; establishment of offices, buildings, and other necessary general facilities for the operations at the site.
 - Demobilization shall include all activities and coats for transportation of personnel, equipment, and supplies not anymore required within the construction site including the disassembly, removal and site clean-up of offices and other facilities assembled on the site specifically for this contract.
- Execute work in strict accordance with the best practices of the trades in a thorough, substantial, workmanlike manner by competent workman. Provide a competent, experienced, full-time supervisor who is authorized to make decisions on behalf of the Contractor.
- J. Temporary Facilities and Utilities
 - All facilities shall be near the job site, where necessary and shall conform to the best standard for the required types.
 - Temporary facilities shall be provided and maintained including santary facilities and first aid stations.

D---4-45

- Temporary utilities shall be sufficiently provided until the completion of the project such as water, power and communication.
- Temporary enclosure shall be provided around the construction site with adequate quard lights, railings and proper signage.
- 5 Temporary roadways shall be constructed and maintained to sustain loads to be carried on them during the entire construction period.
- Upon completion of the work, the temporary facilities shall be demolished, hauled-out and disposed property.
- K. Adequate construction safety and health protection shall be provided at all times during the execution of work to both workers and property.
 - A fully-trained Medical Aide shall be employed permanently on the site who shall be engaged solely to medical duties.
 - The medical room shall be provided with waterproofing, it could be a building or room
 designated and used exclusively for the purpose and have a floor area of at less; 15
 square meters and a glazed window area of at least 2 square meters.
 - The location of the medical room and any other arrangements shall be made known to all employees by posting on prominent locations and suitable notices in the site
 - Additional safety precautions shall be provided in the event of a pandemic. Protocols
 set forth by the government shall be strictly followed.
 - 5 Construction safety shall consist of construction canopy and safety net.
- Necessary protections to the adjacent property shall be provided to avoid untoward incidents / accidents.
- M. Final cleaning of the work shall be employed prior to the final inspection for the certification of final acceptance. Final cleaning shall be applied on each surface or unit of work and shall be of condition expected for a building cleaning and maintenance program.

II. SITE WORKS

- All grades, lines, levels and dimensions shall be verified as indicated on the plans and details. Any discrepancies or inconsistencies shall be reported before commencing work.
- 8 This Item shall consist of the removal wholly or in part, and satisfactory disposa of all buildings, fences, structures, old pavements, abandoned pipe lines, and any other obstructions which are not designated or permitted to remain, except for the obstructions to be removed and disposed of under other items in the Contract.
 - Removal and/or demolition of existing structures shall be done in accordance to safety procedures.
- C. All excavations shall be made to grade as indicated in the plans. Whenever water is encountered in the excavation process, it shall be removed by pumping, care being taken that the surrounding soil particles are not disturbed or removed.

The Contractor shall notify the Engineer sufficiently in advance of the beginning of any excavation so that cross-sectional elevations and measurements may be taken on the undisturbed ground. The natural ground adjacent to the structure shall not be disturbed without permission of the Engineer.

Trenches or foundation pits for structures or structure footings shall be excavated to the lines and grades or elevations shown on the Plans or as staked by the Engineer. They shall be of sufficient size to permit the placing of structures or structure footings of the full width and length shown. The elevations of the bottoms of footings, as shown on the Plans, shall be considered as approximate only and the Engineer may order, in writing, such changes in dimensions or elevations of footings as may be deemed necessary, to secure a sabsfactory foundation.

Boulders, logs, and other objectionable materials encountered in excavation shall be removed

After each excavation is completed, the Contractor shall notify the Engineer to that effect and no footing, bedding material or pipe culvert shall be placed until the Engineer has approved the depth of excavation and the character of the foundation material.

O All excavated materials, so far as suitable, shell be utilized as backfill. The surplus materials shall be disposed of in such manner as not to obstruct the stream or otherwise impair the efficiency or appearance of the structure. No excavated materials shall be deposited at any time so as to endanger the partty finished structure.

All backfills shall be placed in layers not exceeding to 150mm in thickness and each layer shall be thoroughly compacted by wetting, tamping and rolling

- E. Soll Poisoning. There are two methods usually adopted in soil poisoning which are esfollows:
 - Cordoning. This method is usually adopted when there is no visible evidence of termite infestation. Trenches in concentric circles, squares or rectangles are dug 150mm to 220mm wide and at least one meter apart and applied with Liquid Termicide Concentrate working solution at the rate of 8 liters per linear meter.
 - Orenching, When soil show termite infestation, this method shall be applied. The building area shall be thoroughly drenched with Liquid Termicide Concentrate working solution at the rate of 24 liters per square meter.

III. CIVIL / STRUCTURAL WORKS

A. CONCRETE WORKS

- Oelivery, Storage, and Handling: All materials shall be so delivered, stored, and handled as to prevent the inclusion of foreign materials and the damage of materials by water or breakage. Package materials shall be delivered and stored in original packages until ready to be used. Packages or materials showing evidence of water or other damage shall be rejected.
- 2. Unless otherwise specified herein, concrete works shall conform to the requirements of the ACI Building Code. Full cooperation shall be given on trades to install embedded items. Provisions shall be made for setting items not placed in the forms. Before concrete is placed, embedded items shall have been inspected and tested for concrete aggregates and other materials shall have been done.

3. Materials

- Cement for concrete shall conform to the requirements of specifications for Portland Cement (ASTM C = 150)
- b Water used in mixing concrete shalf be clean and free from other injurious amounts of oils, acids, alkaline, organic materials or other substances that may be deleterious to concrete or steel.
- Fine aggregates shall be beach or river sand conforming to ASTM C33, "Specification for Concrete Aggregates". Sand particle shall be course, sharp, clean free from salt, dust, loam, dirt and all foreign matters
- Coarse aggregates shall be either natural gravel or crushed rock conforming to the 'Specifications for Concrete Aggregates (ASTM C33). The minimum size of aggregates shall be larger than one fifth (1/5) of the narrowest dimensions between sides of the forms within which the concrete is to be cast nor larger than three fourths (3/4) of the minimum clear spacing between reinforcing bars or between reinforcing bars and forms.

4 Proportioning and Mixing

 Proportioning and mixing of concrete shall conform to the requirements for Item 405 of the standard specification with the following proportions:

Cement: Sand: Gravel Class "A" • 1: 2: 3 Class 'B" • 1: 2: 4 Class "C" • 1: 2 1/2

- Concrete mixture to be used for concrete shall conform with the structural requirements
- Mixing = concrete shall be machine mixed. Mixing shall begin within 30 minutes after the cement has been added to the aggregates.

Forms

- a. General Forms shall be used whatever necessary to confine the concrete and shape it to the required lines, or to insure the concrete of contamination with materials caving from adjacent, excavated surfaces. Forms shall have sufficient strength to withstand the pressure resulting from placement and vibration of the concrete, and shall be maintained ngidly in correct position. Forms shall be sufficiently hight to prevent loss or mortar from the concrete Forms shall be ¼" (6mm) thick ordinary plywood and form lumber.
- b. Cleaning of Forms before placing the concrete, the contact surfaces of the formed half be cleaned of encrustations of mortar, the grout or other foreign material.
- Removal of Forms forms shall be removed in a manner which will prevent damage to the concrete. Forms shall not be removed without approval. Any repairs of surface imperfections shall be formed at once and airing shall be started as soon as the surface is sufficiently hard to permit it without further damage.

Placing Reinforcement.

Steel reinforcement shall be provided as indicated, together with all necessary tie wires, chairs, spacers, supports and other devices necessary to install and secure the reinforcement properly. All reinforcement, when placed, shall be free from loose, flaky rust and scale, oil, grease, day and other coating and foreign substances that would reduce or destroy its bond with concrete. Reinforcement shall be placed accurately and secured in place by use of metal or concrete supports, spacers and ties. Such supports shall be used in such manner that they will not be exposed or contribute in any way, to the discoloration or deterioration of the concrete.

Conveying and Placing Concrete:

- a. Conveying concrete shall be conveyed from mixer to forms as rapidly as applicable, by methods which will prevent segregation, or loss of ingredients. There will be no vertical drop greater than 1.5 meters except where suitable equipment is provided to prevent segregation and where specifically authorized.
- Placing concrete shall be worked readily into the corners and angles of the forms and around all reinforcement and imbedded items without permitting the material to segregate, concrete shall be deposited as close as possible to its final position in the forms so that flow within the mass does not exceed two (2) meters and consequently segregation is reduced to a minimum near forms or embedded items or elsewhere as directed, the discharge shall be so controlled that the concrete may be effectively compacted into norizontal layers not exceeding 30 centimeters in depth within the maximum lateral movement specified
- Time interval between mixing and placing. Concrete shall be placed before initial set has occurred and before it has contained its water content for more.

than 45 minutes. No concrete mix shall be placed before 60 complete revolution of the machine mixer.

- d Consolidation of Concrete concrete shall be consolidated with the aid of mechanical vibrating equipment and supplemented by the hand spading and tamping. Vibrators shall not be inserted into lower cursed that have commenced initial set; and reinforcement embedded in concepts beginning to set or already set shall not be disturbed by vibrators. Consolidation around major embedded parts shall by hand spading and tamping and vibrators shall not be used.
- e. Placing Concrete through reinforcement In placing concrete through reinforcement, care shall be taken that no segregation of the coarse aggregate occurs. On the bottom of beams and slabs, where the congestion of steel near the forms makes placing difficult, a layer of mortar of the same cement-sand ratios as used in concrete shall be first deposited to cover the surfaces.

8. Curing

- a General All concrete shall be moist cured for a period not less than seven (7) consecutive days by an approved method or combination applicable to local conditions.
- b. Moist Curing The surface of the concrete shall be kept continuously wet by covering with burlap plastic or other approved materials thoroughly saturated with water and keeping the covering spraying or intermittent hosing.

Finisning

- a. Concrete surfaces shall not be plastered unless otherwise indicated. Exposed concrete surfaces shall be formed with plywood, and after removal of forms, the surfaces shall be smooth, true to line and shall present or finished appearance except for minor defects which can be easily repaired with patching with cement mortar, or can be grounded to a smooth surface to remove all joint marks of the form works.
- b. Concrete Slabs on Fill. The concrete slabs on fill shall be laid on a prepared foundation consisting of sub grade and granular fill with thickness equal to the thickness of the overlaying slab except when indicated

B. MASONRY WORKS

- Masonry Units (Concrete Hollow Blacks):
 - a. 100mm thick for all interior walls and 150mm thick for all exterior walls unless
 otherwise indicated
 - Use 400 psi for non-load bearing blocks and 700 psi for load bearing blocks where required
 - c Where full height walls are constructed with concrete hollow blocks these shall extend up to the bottom of beam or slab unless otherwise indicated on plans. Provide stiffener columns and lintel beams as specified in the structural drawings or as specified or as deemed required to assure a stab-lized wall due to height and other considerations.

Sand:

S-1, washed, clean and greenish in color

3 Mortan

One part Portland cement and two parts sand and water but not more than three parts sand and water

Reinforcement.

The concrete hotlow blocks shall be reinforced with 10mm diameter deformed bar, spaced not more than 0.8m on centers, both ways.

Plaster bond;

The mixture of cement plaster for concrete hollow block wall finishes indicated in the drawings shall be one part Portland cement and three parts sand.

 Floor Topping Preparation for Tilework. One part Portland cement and two parts sand and water but not more than three parts sand and water.

C. METAL FABRICATION

Materials.

- a. Steel and Iron If not specified otherwise, use standard mill-finished structural steel shapes or bar iron in compliance with AISC Specifications for Design, Fabrication and Erection of Structural Steel for buildings.
- b Bolts, Nuts, Studs and Rivets ASTM A 307 and A 325
- Screws Fed Spec FF-S-85, Fed. Spec FF-S-92, and Fed Spec. FF-S-111
- d. Metal Purtins. High grade galvanized steel with minimum tensile strength of 275 MPa, 1,4mm in thickness or approved equal

Fabrication:

By mechanics skilled in the trace and in accordance with the manufacturer's directions. Metatwork shall be tablicated to allow for expansion and contraction of materials. Provide welding and bracing of adequate strength and durability, with tight, flush joints, dressed smooth and clean. Complete with bolts and nuts.

Metal Surfaces.

Surfaces shall be clean and free from all scale, flake, rust and rust pitting; well-formed and finished to shape and size, with sharp lines, angle and smooth surface. Shearing and punching shall leave clear true lines and surfaces. Weld or rivel permanent connections. Weld and flush rivets shall be used and finished flush smooth on surfaces that will be exposed after installation. Do not use screws or bolls where they can be avoided, when used, heads shall be countersurik, screwed up tight and threads nicked to prevent loosening.

4 Construction:

Thickness of metals and details of assembly and supports shall give ample strength and stiffness for the minimum loads specified or indicated. Joints exposed to weather shall be formed to exclude water

Welding:

Use welding electroric E70xx and perform welding, welding in spection and corrective welding in accordance with AWS D1.1. Weld in a manner to prevent permanent distortion of the connected parts. Weld continuously along the entire area of contact (except where tack welding is permitted. Do not tack weld exposed to connections). Grand smooth visible weld in traished installation.

DED2024 0042

D. MOISTURE PROTECTION

1 WATERPROOFING

Liquid-based waterproofing systems are commonly used to protect surfaces from water infiltration, particularly in construction and building applications. The technical specifications for liquid-based waterproofing can vary depending on the specific product and its intended use. Here are some general technical specifications that you might find in liquid waterproofing products:

Type of Polymer or Material;

Liquid waterproofing products are often based on polymers such as acrylics, polyurethanes, epoxies, or bitumen. The type of polymer used will affect the product's performance and properties.

b) Application Method.

Liquid waterproofing can be apolled using various methods, including brush, roller, spray, or trowel. The application method may impact the coverage, thickness, and overall performance of the waterproofing layer.

c) Coverage:

The coverage rate is usually specified in square meters or square feet per gallon or liter. It indicates how much area the product can cover at a recommended thickness.

d) Dry Time:

The time it takes for the liquid waterproofing to dry and cure is an important factor, especially in construction projects where quick drying is necessary to move on to the next phase.

e) Thickness:

The recommended thickness of the applied coating is crucial for achieving optimal waterproofing performance. It may be specified in mils microns, or another unit of measurement.

Elongation and Flexibility.

The ability of the waterproofing layer to stretch and flex without cracking is crucial, especially in applications where movement or temperature fluctuations may occur.

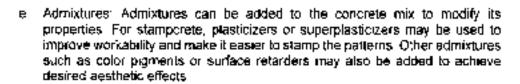
2. VAPOR BARRIER

 a. Vapor barrier shall be placement of Bmil Polyethylene sheet prior to pouring of concrete for foundation members, slabs-on-fill and slabs-on-grade.

IV. ARCHITECTURAL WORKS

A. FLOOR FINISHES

- Stampcrete. A decorative concrete technique that involves stamping patterns or textures onto the surface of freshly poured concrete to mimic the appearance of various materials such as brick, stone tille or wood. While there are no specific technical specifications exclusively for stampcrete, the underlying concrete used for the stamping process will have standard specifications. Here are some general technical specifications for the concrete used in stampcrete applications:
 - a. Compressive Strength: The compressive strength of the concrete should typically meet the requirements of the specific project or application. Common compressive strength ranges are 3,000 psi (20 MPa) to 4,000 psi (28 MPa) or higher.
 - b. Water-Cement Ratio. The water-cement ratio affects the workability and strength of the concrete. It should be carefully controlled based on the desired consistency and project requirements.
 - c. Aggregate Size: The maximum size of the coarse aggregate used in the concrete mix is typically determined based on the stamping requirements and the desired surface texture. The aggregate size should generally be smaller to ensure the stamped patterns come out clearly.
 - Cement Type. The cement used in the mix is usually Portland cement or blended cement, depending on the project specifications or local standards.



- Reinforcement In some cases, reinforcing materials like rebar or mesh may be required depending on the project design and structural requirements. These reinforcements should be appropriately placed within the concrete to provide structural integrity.
- Cement Floor Finish. Morter topping shall be one part Portland cement and three parts fine aggregate by loose volume.

Finish topping shall be pure Portland cement properly graded, mixed with water to approved consistency and plasticity. Where required to be colored cement floor finish, red or green oxide powder shall be premixed with Portland cement complying with finish topping requirements and the desired color intensity. Cement floor finish floor hardener shall be premixed as required and applied in accordance with the manufacturer's instruction manual.

3. Granite Tiles

B. WALL FINISHES AND PARTITIONING

1 Cement Plaster Finish. Mortar mixture for brown coal shall be freshly prepared and uniformly mixed in the proportion by volume of one part Portland cement, three (3) parts sand and one fourth (1/4) part hydrated time.

Finish coat shall be pure Portland cement properly graded conforming to the requirements and mixed with water to approved consistency and plasticity.

C. CARPENTRY WORKS

Lumber of different species for the various parts of the structure shall be well-seasoned, sawn straight, sundned or kiln-dired and free from defects such as loose unsound knots, pilon pockets, sapwood, cracks and other imperfections impairing its strength, durability and appearance

Rough lumber for framing and siding boards shall be air-dried or sundried such that its moisture content shall not exceed 22 percent. Dressed lumber for exterior and intenor finishing, for doors and windows, millwork, cabinet work and flooring boards shall be kiln-dried and shall not have a moisture content in excess of 14 percent at the time of installation in the structure.

Plyboard shall be good grade and made of laminated wood strips of uniform width and thickness bounded together with water resistant resin glue. The laminated core shall be finished both faces with select grade Tanguile or red Lauan veneers not less than 2 mm thick similarly bonded to the core. The plyboard of not less than 19 mm thick shall be free from defects such as split in veneer, buckling or warping.

Plywood shall conform to the requirements of the Philippine Trade Standards 631-02. Thickness of a single lever laminae shall not be less than 2 mm. The laminae shall be superimposed in layers with grains crossing at right angles in successive layers to produce stiffness. The face veneers shall be rotary out from select grade timber. The laminae and face veneers shall be bonded with water resistant resin glue, hot pressed and pressure treated. Ordinary Tanguile or red Lauan plywood with good quality face veneers 6 mm thick shall be used for double walting and ceiling not exposed to moisture; waterproof or manne plywood shall be used for ceiling exposed to moisture such as at toilets and eaves, and ceiling to be finished with acrytex.

Glue shall be from water resistant resins which, upon hardening, shall not dissolve not lose its bond or holding power even when scaked with water for extended period.

Nails screw, bolts, and straps shall be provided and used where suitable for fixing carpentry and joinery works. All fasteners shall be brand new and adequate size to ensure rigidity of connections

- Nails of adequate size shalf be steef wire, diamond-pointed, ribbed shank and blight finish.
- 2 Screws of adequate size shall be aluminum or brass plated steel with slotted head.
- 3 Lag screws of adequate size, for anchoning heavy limber framing in concreto or masonry, shall be galvanized steel.
- 4. Bolfs and nuts shell be of steet having e-yield point of not less than 245 Mpa. Bolts shall have square heads and provided with standard flat steel washers and hexagonal nuts. Threads shall conform to American coarse thread series. Threaded portion shall be long enough so that the nut can be tightened against the bolted members without any need for blocking. The bolt's threaded end shall be tinished smooth for ease of engaging and turning the nut.
- Wrought iron straps or angles, when required in conjunction with boits or lag screws to provide proper enchorage, shall be of the shape and size shown on the Plans

D. PAINTING WORKS

- Paint Materials. All types of paint material and other related products shall be subject to test as to material composition by the Bureau of Research and Standard, DPWH or the National Institute of Science and Technology.
- Trinting Colors. Tinting colors shall be first grade quality pigment ground in alkyd resin that disperses and mixes easily with paint to produce the color desired. Use the same brand of paint and tinting color to effect good paint body.
- Skim coat. Skim coat shall be fine powder type material like kalsomine that can be mixed into putty consistency, with bil-based primers and paints to fill minor surface dents and imperfections.
- 4. Paint Schedule.
 - Exterior Masonry Wall (plain cement plastered finish to be painted)
 - i. I coat skim coaling, 1 coat primer, 2 coats elastomeno paint finish.
 - Interior Masonry Wall (plain coment plastered finish to be painted).
 - 1 coat skim coating, 1 coat primer, 2 coats latex paint finish
 - c. Interior Dry Wall
 - Cooat primer, 2 coats latex paint finish.
 - d Ceiling Boards
 - i. 1 coat grimer, 2 coats ratex paint finish
 - e. Slab Soffit
 - 1 coat primer. 2 coats latex paint finish.
 - f Metal / Steel Surfaces
 - i. 1 coat primer. 2 coats apoxy enamel finish

5. Surface Preparation. All surfaces shall be in proper condition to receive the finish. Woodworks shall be hand-sanded smooth and dusted clean. All knot-holes pitch pockets or sappy portions shall be sealed with natural wood filler. Nail holes, cracks or defects shall be carefully puttied after the first coat, matching the color of paint.

Interior woodworks shall be sandpapered between coats. Cracks, holes of imperfections in plaster shall be filled with patching compound and smoothed off to match adjoining surfaces.

Concrete and masonry surfaces shall be coated with concrete neutralizer and allowed to dry before any painting primer coat is applied. When surface is dried apply first coating. Hairline cracks and unevenness shall be patched and sealed with approved putty or patching compound. After all defects are corrected apply the finish coats as specified on the Plans (color scheme approved).

Metal shall be clean, dry and free from mill scale and rust. Remove all grease and oil from surfaces. Wash, unprimed galvanized metal with etching solution and allow it to dry. Where required to prime coat surface with Red Lead Primer same shall be approved by the Engineer.

In addition, the Contractor shall undertake the following:

- a Voids, cracks, nick etc. will be repaired with proper patching material and finished flushed with surrounding surfaces
- Marred or damaged shop coats on metal shall be spot primed with appropriate metal primer
- c. Panting and varnishing works shall not be commenced when it is too hot or cold.
- Allow appropriate ventilation during application and drying period
- All hardware will be fitted and removed or protected prior to painting and varnishing works.
- 6. Application Paints when applied by brush shall become non-fluid, thick enough to lay down as adequate film of wet paint. Brush marks shall have flawed out after application of paint.

Paints made for application by roller must be similar to brushing paint. It must be nonstoky when thinned to spreying viscosity so that it will break up easily into droplets.

Paint is atomized by high pressure pumping rather than broken up by the large volume of air mixed with it. This procedure changes the required properties of the paint

- Application shall be as per paint Manufacturer's specification and recommendation.
- 8. Provide all drop cloth and other covering requisite for protection of floors, walls, aluminum, glass, finishes and other works.
- 9. All applications and methods used shall strictly follow the Manufacturer's Instructions and Specifications
- All surfaces including masonry wall shall be thoroughly cleaned, puttied, sandpapered, rupbed and polished, masonry wall shall be treated with Neutralizer.
- 11. All exposed finish hardware, lighting fixtures and accessories, glass and the like shall be adequately protected so that these are not stained with point and other painting materials prior to painting works.
- 12 All other surfaces endangered by stains and paint marks should be taped and covered with craft paper.

- A. Comply with the current applicable codes, ordinances, and regulations of the authority or authorities having jurisdiction, the rules, regulations and requirements of the utility companies (as applicable).
- 6 Supply, installation and testing of the following:
 - Potable water supply system complete in all respects including but not limited to submittals shop drawings, piping, water meters, valves, bibbs, insulation, all accessores required for complete and operational of the system.
 - Water service connections including but not limited to water meters, float valves. Any and all other works involve in providing the complete operation of the water supply system.
 - Soil waste and vent system complete in all respect including but not limited to connection to existing sewer, submittals shop drawings pipes, fittings valves, cleanout, drains, etc. Complete and operational.
 - Storm crainage system complete in all respect including but not limited to connection to existing storm drainage, submittals, shop drawings, pipes, fittings, valves, cleanout, drains, etc. Complete and operational
- C. Workmanship and installation methods shall conform to the best modern practice. Employ skilled tradesmen to perform work under the direct supervision of fully qualified personnel.
- D. All equipment and installations shall meet or exceed minimum requirements of the Standards and Codes as specified in plans and program of work.
- E Install equipment in strict accordance with manufacturers written recommendations
- F. Physical sizes of all plant and equipment are to be suitable for the space allocated for the accommodation of such plant and equipment, taking into account the requirement of access for maintenance purposes.
- G. In selecting makes and types of ecuipment, the Contractor shall ascertain that facilities for proper maintenance, repair and replacement are provided.
- H. Where the Contractor proposes to use an item of equipment other than that specified or detailed in the drawing, which requires any redesign of the system, drawings showing the layout of the equipment and such redesign as required therefore shall be prepared by the Contractor at his own expenses. Where such approved deviation necessitates a different quantity and arrangement of materials and equipment's from that originally specified or indicated in the drawings, the Contractor shall furnish and install any such additional materials and equipment's required by the system at no additional cost.
- Equipment catalogue and manufacturer's specifications must be submitted for examination and details shall be submitted for approval before any equipment is to be ordered
- J. This shall include all information necessary to ascertain the equipment comply with this specification and drawings. Data and sales catalogue of a general nature will not be accepted.
- K. All materials, equipment, components and accessories shall be delivered to the Site in a new condition, properly packed and protected against damage or contamination or distortion, breakage or structural weakening due to handling adverse weather or other circumstances and, as far as practicable, they shall be kept in the packing cases or under approved protective coverings until required for use
- L. Any items suffering from damage during manufacture, or in transit, or on site whilst in storage or during erection shall be rejected and replaced without extra cost.
- M. All sanitary fittings and pipework shall be cleaned after installation and keep them in a new condition.
- N All installed pipelines shall be flushed through with water, rodded when necessary to ensure clearance of debris

- Cleaning and flushing shall be carried out in sections as the installation becomes completed.
- P The Contractor shall carry out hydraulic test on the complete plumbing systems and the drainage system to show that it is functioning satisfactorily within the requirements of this Specification and local regulations.
- Q. The Contractor shall provide suitable test pumps and arrange for a supply of water required in connection with testing of pipework. The test pump shall be fitted with pressure gauges which shall be at suitable range for the pressure being applied.
- R Hydraulic tests shall be carried out as the pipework is installed and shall be completed before chases in walls and ducts are closed. Also test shall be carried out prior to false ceilings and other finishes are installed.
- S. Testing apparatus shall be provided by the Contractor. Where any section of pipework or equipment is unable to withstand the maximum pipework test pressure, it shall be isolated during the pipework test then that section of pipework or equipment shall be re-tested at the appropriate test pressure.
- The Sanitary Contractor must carry out any additional tests required by the end-user and/or approving agency
- U Drainage pipe shall be tested by filling the pipe with 3m, of water higher than the test section and wait for 15 min, then check for leakage at every joints.
- V. Testing of drainage systems shall be carried out in sections by dividing the system norizontally Each section shall comprise pipework and litting for three floors/storeys required for testing.
- W. Drainage pressure pipe shall be hydraulic tested at minimum pressure 50 psi
- X Hangers and supports for plumbing piping and equipment shall withstand the effects of gravity loads and stresses within limits and under conditions indicated according to ASCE/SEL?
- Y. Install hangers and supports to allow controlled thermal and seismic movement of piping systems, to permit freedom of movement between pipe anchors, and to facilitate action of expansion joints, expansion loops, expansion bends, and similar units
- Z Install lateral bracing with pipe hangers and supports to prevent awaying.
- AA Install building attachments within concrete slabs or attach to structural steel. Install additional attachments at concentrated loads, including valves, flanges, and strainers. NPS 2-1/2 (DN 65) and larger and at changes in direction of piping. Install concrete inserts before concrete is placed: faster inserts to forms and install reinforcing bars through openings at top of inserts.
- BB. Install hangers and supports so that piping live and dead loads and stresses from movement will not be transmitted to connected equipment.
- CC. Install hangers and supports to provide indicated pipe slopes and to not exceed maximum pipe deflections allowed by ASME 831,9 for building services piping

VI. ELECTRICAL WORKS

- A. CONDUITS, BOXES AND FITTINGS
 - 1 This item shall consist of the furnishing and installation of the complete conduit work, consisting of electrical conduits conduit boxes such as junction boxes, pull boxes, utility boxes, octagonal and square boxes; conduit fittings, such as couplings, locknuts and bushings and other electrical materials needed to complete the conduit roughing-in work of this project.

- All materials shall be brand new and shall be of the approved type meeting all the requirements of the Philippine Electrical Code and bearing the Philippine Standard Agency (PSA) mark
- 3 Att works throughout shall be executed in the best practice in a workmanlike manner by qualified and experienced electricians under the immediate supervision of a duly licensed Electrical Engineer.
- 4. The work to be done under this division of specifications consists of the fabrication, turnishing, delivery and installation, complete in all details of the electrical work, at the subject premises and all work materials inodental to the proper completion of the installation, except those portions of the work which are expressly stated to be done by other fields. All works shall be done in accordance with the rules and regulations and with the specifications.
- All lighting fixtures and lamps are as specified and listed on tighting fixture schedule.
- 6. All grounding system installation shall be executed in accordance with the approved plans. Grounding system shall include building perimeter ground wires, ground rods clamps connectors ground wells and ground wire taps as shown in the approved design.
- 7 All auxiliary systems such as telephone and intercom system, time clock system, fire atarm system and public address/nurse's call/paging system installations shall be done in accordance with the approved design.
- Upon completion at the electrical construction work, the contractor shall provide attest equipment and personnel and to submit written copies of all test results.
- 9 The contractor shall guarantee the electrical installation are done and in accordance with the approved plans and specifications. The contractor shall guarantee that the electrical systems are free from all grounds and from all defective workmanship and materials and will remain so for a period of one year from date and acceptance of works. Any defect shall be ramedied by the Contractor at his own expense.

B. WIRES AND WIRING DEVICES

- This Item shall consist of the furnishing and installation of all wires and wining devices consisting of electric wires and cables, wall switches, convenience receptacles, heavy duty receptacles and other devices shown on the approved Plans but not mentioned in these specifications.
- 2. Whres and cables shall be of the approved type meeting all the requirements of the Philippine Electrical Code and bearing the Philippine Standard Agency (PSA) mark. Unless specified or indicated otherwise, all power and lighting conductors shall be insulated for 600 volts. All wires shall be capper, soft drawn and annealed, smooth and of cylindrical form and shall be centrally located inside the insulation.
- 3. Conductors or wires shall not be drawn in conduits until after the cement plaster is dry and the conduits are thoroughly cleaned and free from dirt and moisture. In drawing wires into conduits, sufficient stack shall be allowed to permit easy connections for fixtures, switches receptacles and other wiring devices without the use of additional splices.
- 4. All conductors of convenience outlets and lighting branch circuit homeruns shall be wired with a minimum of 3.5 mm in size. Circuit homeruns to panelboards shall not be smaller than 3.5 mm but all homeruns to panelboard more than 30 meters shall not be smaller than 5.5 mm. No conductor shall be less than 2 mm in size.
- 5 All wires of 14mm and targer in size shall be connected to panels and apparatus by means of approved type lugs or connectors of the solcerless type, sufficiently large enough to enclose all strands of the conductors and securely fastened. They shall not loosen under vibration or normal strain
- 6 All joints, taps and spices on wires larger than 14 mm shall be made of suitable suiderless connectors of the approved type and size. They shall be taped with rubber and PVC tapes providing insulation not less than that of the conductors.

- 7. No splices or joints shart be permitted in either feeder or branch conductors except within outlet boxes or accessible junction boxes or pull boxes. All joints in branch circuit wring shall be made mechanically and electrically secured by approved splicing devices and taped with rubber arid PVC tapes in a manner which will make their insulation as that of the conductor.
- 8. All wall switches and receptacles shall be fitted with standard Bakelite face plate covers. Device plates for flush mounting shall be installed with all four edges in continuous contact with finished well surfaces without the use of coiled wire or similar devices. Plaster filling shall not be permitted. Plates installed in wer locations shall be gasketed.
- When more than one switch or device is indicated in a single location, gang plate shall be used.

C. POWER LOAD CENTER, SWITCHGEAR AND PANELBOARDS.

- This Item shall consist of the furnishing and installation of the power load center unit substation or low voltage switchgear and distribution panelboards at the location shown or the approved Plans complete with transformer, circuit breakers, cabinets and all accessories, completely wired and ready for service.
- All materias shall be brand new and shall be of the approved type meeting all the requirements of the Philippine Electrical Code and bearing the Philippine Standard Agency (PSA) mark
- Power Load Center Unit Substation. The Contractor shall furnish and install an indoortype Power Load Center Unit Substation at the location shown on the approved Plans if required. It shall be totally metal-enclosed, dead front and shall consist of the following coordinated component parts.
 - a. High Voltage Primary Section High voltage primary incoming line section consisting of the following parts and related accessories:
 - t. One (1) Air-filled Interrupter Switch, 2-position (open-close) installed in a suitable air filled metal enclosure and shall have sufficient interrupting capacity to carry the electrical load. It shall be provided with key interlock with the cubicle for the power fuses to prevent access to the fuses unless the switch is open.
 - ii. Three (3)-power fuses mounted in separate compartments within the switch housing and accessible by a hinged door.
 - iii. One 1) set of high voltage potheads or 3-conductor cables or three single conductor cables
 - iv. Lightning arresters shall be installed at the high voltage cubicle if required.

Items (i) and (ii) above could be substituted with a power circuit breaker with the correct rating and capacity

b Transformer Section. The transformer section shall consist of a power transformer with ratings and capacities as shown on the plans — tishall be cit liquid-filled non-flammable type and designed in accordance with the latest applicable standards.

The transformer shall be provided with four (4) approximately 2-1/2 % rated KVA taps on the primary winding in most cases one (1) above and three (3) below rated primary voltage and shall be changed by means of externally geng-operated manual tap changer only when the transformer is de-energized. Tap changing under load is acceptable if transformer has been so designed.

The following accessories shall be provided with the transformer namely drain valve, sampling device, filling connection oil liquid evel gauge, ground pad, top filter press connection, lifting lugs, diagrammatic nameplate, relief valve thermometer and other necessary related accessories.

The high-voltage and low-voltage bushings and transition flange shall be properly coordinated for field connection to the incoming line section and low voltage switchboard section respectively.

- Low Voltage Switchboard Section. The low-voltage switchboard shall be standard modular-unitized units, metal-built, dead front, safety type construction and shall consist of the following.
 - i Switchboard Housing. The housing shall be heavy gauge steel sheet, dead front type, gray enamel finish complete with frame supports, steel bracings, steel sheet panelboards, removable rear plates, copper busbars, and all other necessary accessories to insure sufficient mechanical strength and safety. It shall be provided with grounding botts and clamps.
 - ii Secondary Metering Section. The secondary metering section shall consist of one (1) ammeter AC indicating type; one (1) voltmeter, AC, indicating type, one (1) ammeter transfer switch for 3-phase, one (1) voltmeter transfer switch for 3-phase, and current transformers of suitable rating and capacity.

The above-mentioned instruments shall be installed in one compartment above the main breaker and shall be complete with all necessary accessories completely wired, ready for use.

iii. Main Circuit Breaker. The main circuit breaker shall be draw-out type, manually or electrically operated as required with ratings and capacity as shown on the approved Plans.

The main breaker shall include insulated control switch if electrically operated, manual trip button, magnetic tripping devices, adjustable time evercurrent protection and instantaneous short circuit trip and all necessary accessories to insure safe and efficient operation.

iv. Feeder Circuit Breakers. There shall be as many feeder breakers as are shown on the single line diagram or schematic riser diagram and schedule of loads and computations on the plans. The circuit breakers shall be drawoul or molecul case as required. The circuit breakers shall each have sufficient interrupting capacity and shall be manually operated complete with trip devices and all necessary accessones to insure safe and efficient operation. The number, ratings, capacities of the feeder branch circuit breakers shall be as shown on the approved Plans.

Circuit breakers shall each he of the indicating type, providing 'ON' - 'OFF and 'TRIP' positions of the operating handles and shall each be provided with nameplate for branch circuit designation. The circuit preaker shall be so designed that an overload or short on one pole automatically causes all poles to open

- d. Low Voltage Switchgear (For projects requiring low-voltage switchgear only). The Contractor shall furnish and install a low-voltage switchgear at the location shown on the plans. It shall be natal-o'ad, dead front, free standing safety type construction and shall have copper busbars of sufficient size braced to resist allowable root mean square (RMS) symmetrical short circuit stresses, and all necessary accessones. The low-voltage switchgear shall consist of the switchgear housing, secondary metering, main breaker and feeder branch circuit.
- Grounding System. All non-current carrying metallic parts like conduits, cabinets and equipment frames shall be properly grounded in accordance with the Philippine Electrical Code, latest edition

The size of the ground rods and ground wires shall be as shown on the approved Plans. The ground resistance shall not be more than 5 ohms

f. Panelboards and Cabinets. Panelboards shall conform to the schedule of panelboards as shown on the approved Plans with respect to supply characteristics, rating of main lugs or main circuit breaker, number and ratings and capacities of branch circuit breakers. Panelboards shall consist of a factory completed, dead front assembly mounted in an enclosing flush type cabinet consisting of code gauge galvanized sheet steel box with trim and door. Each door shall be provided with catch look and two (2) keys. Panelboards shall be provided with directories and shall be printed to indicate load served by each circuit.

Panelboard cabinets and trims shall be suitable for the type of mounting shown on the approved Plans. The inside and outside of panelboard cabinets and trims shall be factory painted with one rust-probfing primer coat and two finish shop coats of pearligray enamel paint

Main and branch circuit breakers for panelboards shall have the rating, capacity and number of poles as shown on the approved Plans. Breakers shall be thermal magnetic type. Multiple breaker shall be of the common trip type having a single operating handle. For 50-ampère breaker or less, it may consist of single-pole breaker permanently assembled at the factory into a multi-pole unit.

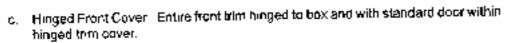
4 The Contractor shall install the Power Load Center Unit Substation or Low-Voltage Switchgear and Panelboards at the locations shown on the approved Plans.

Standard panels and cabinets shall be used and assembled on the job. All panels shall be of dead front construction furnished with trims for flush or surface mounting as required.

- O Comply with the current applicable codes, ordinances, and regulations of the authority or authorities having jurisdiction, the rules, regulations and requirements of the utility companies (as applicable).
- E. Drawings. specifications, godes and standards are minimum requirements. Where requirements differ the more stringent apply.
- F. All equipment and installations shall meet or exceed minimum requirements of the Standards and Codes.
- G Execute work in strict accordance with the best practices of the trades in a thorough, substantial, workmanlike manner by competent workman.
- H. When the tests and inspections have been completed, a label shall be attached to all devices tested. The label shall provide the name of the testing company, the date the tests were completed, and the initials of the person who performed the tests.

I PANELBOARDS

- Fabricate and test panelboards according to IEEE 344 to withstand seismic forces defined in Division 16 Sections 18073 and 18074 "Hangers and Supports for Electrical Systems and Vibration and Seismic controls for Electrical Systems" respectively
- 2 Enclosures Flush, Surface Flush- and surface-mounted cabinets
 - Rated for environmental conditions at installed location.
 - Indoor Dry and Clean Locations. NEMA, Type 1.
 - Outdoor Locations: NEMA, Type 3R
 - Kitchen and Wash-Down Areas: NEMA Type 4X, stainlass steel.
 - Indoor Locations Subject to Dust, Falling Ort, and Dripping Noncorrosive Liquids: NEMA, Type 12
 - Quidoor Locations Subject to Dust Falling Dirt, and Dripping Noncorresive Liquids: NEMA, Type 5R.
 - Front Secured to box with concealed trim clamps. For surface-mounted fronts, match box dimensions, for flush-mounted fronts, overlap box.



- Skirt for Surface-Mounted Panelboards. Same gauge and finish as panelboard. front with flanges for attachment to panetboard, wall, and ceiling or floor.
- Gutter Extension and Barrier: Same gage and finish as panelboard enclosure; integral with enclosure body. Arrange to isolate individual panel sections

Figishes.

- Panels and Trim: Steel and galvarized steet, factory finished immediately after cleaning and pretreating with manufacturer's standard two-coat, baked-on finish consisting of prime coat and thermosetting topcoat
- Back Boxes Galvanized steel Same finish as panels and Inm
- Permanent fungicidal treatment for overcurrent Fungus Propfing. ∎II. protective devices and other components.
- Directory Card: Inside panelboard door mounted in transparent card holder metal frame with transparent protective cover
- Incoming Mains Location: Top or Bottom 3.
- Phase, Neutral, and Ground Buses: 4
 - Material: Hard-drawn copper, 98 percent conductivity.
 - Adequate for feeder and branch-circuit Equipment Ground Bust b equipment grounding conductors; banded to hox.
 - Neutral Bus 100 percent of phase bus 4 Extra-Capacity Neutral Bus: Neutral bus rated 200 percent of phase bus and UL listed as suitable for nonlinear luads.
 - parts of the structure and equipment damaged by the Contractor in the prosecution of the work shell be replaced as shown on the Plans.

MECHANICAL WORKS VII.

A. VENTILATION SYSTEM

The technical specifications for a ventilation system can vary based on the type of system (e.g., natural ventilation, mechanical ventilation, or a combination of both), the intended application, and specific project requirements. Below are some common technical specifications and parameters associated with ventilation systems.

a) Airflow Rate:

The varume of air moved by the ventilation system per unit of time is typically measured in cubic feet per minute (CFM) or cubic meters per hour (m²/h). The required airflow depends on factors such as room size, occupancy, and air exchange requirements

b) Ventilation Rate:

The number of air changes per hour (ACH) is a critical parameter indicating how many times the air within a space is replaced. Ventilation rates are often determined by local building codes or standards.

c) System Type:

Specify whether the ventilation system is natural, mechanical, or a combination of both. Mechanical ventilation systems may include options such as exhaust fans, supply fans, or heat recovery ventilation (HRV) systems.

d) Energy Efficiency:

Look for energy-afficient features, such as variable speed fans, demandcontrolled ventilation, or energy recovery systems. High-efficiency systems can help reduce operational costs and environmental impact.



e) Noise Level:

Provide information on the sound levels produced by the ventilation system components, measured in decibets (dB). This is particularly important in applications where low noise levels are crucial, such as residential or office spaces.

f) Filtration Efficiency:

If applicable, specify the type and efficiency of air filters used in the ventilation system. Filters are assential for removing particulate matter and improving indoor air quality.

g) Duct Design:

Describe the design and layout of the ventilation ductwork. This includes the material, size and insulation properties of the ducts to ensure optimal airflow and energy efficiency.

h) Control System:

Outline the control mechanisms for the ventilation system. This may include programmable thermostats, humidity sensors, occupancy sensors, or other automation features.

i) Outdoor Air Intake:

Specify the location and design of outdoor air intakes to ensure a fresh and clean air supply. Compliance with local outdoor air quality standards may be necessary.

j) Exhaust Points:

identify the locations of exhaust points, such as bathroom exhaust fans or kitchen hoods, and provide specifications for their airflow rates and noise levels.

k) Temperature and Humidity Control:

Il applicable, include details on temperature and humidity control features within the ventilation system to ensure a comfortable indoor environment.

Compliance with Standards:

Ensure that the ventilation system complies with relevant industry standards, building codes, and regulations applicable to the specific project location

ENGR. KELVIN M. MARZONIA

E.E. Planning and Programming Division

GREGOR M. MANALO C.E , Planny , and Programming Division

Section VII. Drawings

[Insert here a list of Drawings. The actual Drawings, including site plans, should be attached to this section, or annexed in a separate folder.]

Section VIII. Bill of Quantities

Notes on the Bill of Quantities

Objectives

The objectives of the Bill of Quantities are:

- a. to provide sufficient information on the quantities of Works to be performed to enable Bids to be prepared efficiently and accurately; and
- b. when a Contract has been entered into, to provide a priced Bill of Quantities for use in the periodic valuation of Works executed.

In order to attain these objectives, Works should be itemized in the Bill of Quantities in sufficient detail to distinguish between the different classes of Works, or between Works of the same nature carried out in different locations or in other circumstances which may give rise to different considerations of cost. Consistent with these requirements, the layout and content of the Bill of Quantities should be as simple and brief as possible.

Daywork Schedule

A Daywork Schedule should be included only if the probability of unforeseen work, outside the items included in the Bill of Quantities, is high. To facilitate checking by the Entity of the realism of rates quoted by the Bidders, the Daywork Schedule should normally comprise the following:

- a. A list of the various classes of labor, materials, and Constructional Plant for which basic daywork rates or prices are to be inserted by the Bidder, together with a statement of the conditions under which the Contractor will be paid for work executed on a daywork basis.
- b. Nominal quantities for each item of Daywork, to be priced by each Bidder at Daywork rates as Bid. The rate to be entered by the Bidder against each basic Daywork item should include the Contractor's profit, overheads, supervision, and other charges.

Provisional Sums

A general provision for physical contingencies (quantity overruns) may be made by including a provisional sum in the Summary Bill of Quantities. Similarly, a contingency allowance for possible price increases should be provided as a provisional sum in the Summary Bill of Quantities. The inclusion of such provisional sums often facilitates budgetary approval by avoiding the need to request periodic supplementary approvals as the future need arises. Where such provisional sums or contingency allowances are used, the SCC should state the manner in which they will be used, and under whose authority (usually the Procuring Entity's Representative's).

The estimated cost of specialized work to be carried out, or of special goods to be supplied, by other contractors should be indicated in the relevant part of the Bill of Quantities as a particular provisional sum with an appropriate brief description. A separate procurement procedure is normally carried out by the Procuring Entity to select such specialized contractors. To provide an element of competition among the Bidders in respect of any facilities, amenities, attendance, etc., to be provided by the successful Bidder as prime Contractor for the use and convenience of the specialist contractors, each related provisional sum should be followed by an item in the Bill of Quantities inviting the Bidder to quote a sum for such amenities, facilities, attendance, etc.

Signature Box

A signature box shall be added at the bottom of each page of the Bill of Quantities where the authorized representative of the Bidder shall affix his signature. Failure of the authorized representative to sign each and every page of the Bill of Quantities shall be a cause for rejection of his bid.

These Notes for Preparing a Bill of Quantities are intended only as information for the Procuring Entity or the person drafting the Bidding Documents. They should not be included in the final documents.

PROJECT TITLE: PROPOSED REHABILITATION OF EXISTING UNDERPASS TRAVERSING ELLIPTICAL ROAD FROM QUEZON MEMORIAL CIRCLE TO COMMONWEALTH

(WESTBOUND / PHILCOA) AT BARANGAY VASRA

LOCATION : BARANGAY VASRA, DISTRICT 1, QUEZON CITY

PROJECT NO. : 24 - 00066

DURATION : Two Hundred Ten (210) Calendar Days

BREAKDOWN OF COST

ITEM NO.	DESCRIPTION	ESTIMATED DIRECT COST	TO	TAL MARK-UP	VAT	TOTAL INDIRECT COST	TOTAL COST
I I EWI NO.		ESTIMATED DIRECT COST	%	VALUE	VAI	TOTAL INDIRECT COST	TOTAL COST
PART I	GENERAL REQUIREMENTS						
PART II	OTHER GENERAL REQUIREMENTS						
PART III	CIVIL, SANITARY/PLUMBING, ELECTRICAL AND MECHANICAL WORKS						
PART A	REMOVAL WORKS						
PART B	EARTHWORKS						
PART C	PLAIN AND REINFORCED CONCRETE WORKS						
PART D	FINISHING AND OTHER CIVIL WORKS						
PART E	SANITARY / PLUMBING WORKS						
PART F	ELECTRICAL WORKS						
PART G	MECHANICAL WORKS						
	TOTAL						

		101AL COST P	
.UMP SUM BID IN WORDS :	 		
Contractor :			

Page 3 of 3 Bid Form

BILL OF QUANTITIES (Building Construction/Rehabilitation Project)

PROJECT TITLE: PROPOSED PROPOSED REHABILITATION OF EXISTING UNDERPASS TRAVERSING ELLIPTICAL ROAD FROM QUEZON MEMORIAL CIRCLE TO COMMONWEALTH (WESTBOUND / PHILCOA) AT

BARANGAY VASRA

LOCATION : BARANGAY VASRA, DISTRICT 1, QUEZON CITY

PROJECT NO. : 24 - 00066

DURATION: Two Hundred Ten (210) Calendar Days

FORM ABC-2015-02A-00

			UNIT	ESTIMATED DIRECT	MADK	-UP IN %	TOT	AL MARK-UP		TOTAL INDIRECT		FORM ABC-2015-02A-0
ITEM CODE	DESCRIPTION	QUANTITY		COST	OCM	PROFIT	<u> </u>	VALUE	VAT	COST	TOTAL COST	UNIT COST
PART I	GENERAL REQUIREMENTS			0001	OCIVI	FROITI	/0	VALUE		0001		
A.1.1(8)	Provision of Field Office for the Engineer (Rental Basis)	7	month									
	TOTAL OF PART I											
PART II	OTHER GENERAL REQUIREMENTS											
B.5	Project Billboard / Sign Board	1	each									
B.4(1)	Layout and Staking	500	sq.m.									
B.7(1)	Occupational Safety and Health	7	month									
B.9	Mobilization	1	unit									
B.9	Demobilization	1	unit									
B.20	Temporary Enclosure	130	l.m									
B.24	Scaffolding (Rental)	736	sq.m.									
	TOTAL OF PART II											
PART III	CIVIL, SANITARY/PLUMBING, ELECTRICAL AND MECHANICAL WORKS											
PART A	REMOVAL WORKS											
800(1)	Clearing and Grubbing	1,700	sq.m.									
801(1)	Removal of Actual Structures / Obstruction	2,438	sq.m.									
	TOTAL OF PART A											
PART B	EARTHWORKS											
803(1)a	Structure Excavation (Common Soil)	53	cu.m.									
804(1)a	Embankment from Structure Excavation	46	cu.m.									
804(1)b	Embankment from Common Borrow	177	cu.m.									
804(4)	Gravel Fill	9	cu.m.									
	Damp Proofing, Polyethelyne Sheet	155	sq.m.									
1000(1)	Soil Poisoning	13	L									
	TOTAL OF PART B											
PART C	LAIN AND REINFORCED CONCRETE WORK											
900(1)c1	Ready Mix Concrete, Class A (3000psi, 28 days)	73	cu.m.									
902(1)a	Reinforcing Steel (Deformed), Grade 40	1,534	kg									
902(1)b	Reinforcing Steel (Deformed), Grade 60	8,917	kg									
903(2)	Formworks and Falseworks	473	sq.m.									
	TOTAL OF PART C											

ITEM CODE	DESCRIPTION	QUANTITY	UNIT	ESTIMATED DIRECT	MARK	-UP IN %	TOT	AL MARK-UP	VAT	TOTAL INDIRECT	TOTAL COST	UNIT COST
		QUANTITY	UNII	COST	OCM	PROFIT	%	VALUE	VAI	COST	TOTAL COST	UNII COSI
PART D	FINISHING AND OTHER CIVIL WORKS											
D.1 Moisture												
	Waterproofing, Liquid Based	224	sq.m.									
D.2 Masonry												
1046(2)a1	CHB Non-Load Bearing (including Reinforcing Steel), 100mm	160	sq.m.									
1027(1)	Cement Plaster Finish	158	sq.m.									
1021(3)a	Floor Topping, Plain	70	sq.m.									
1021(1)	Plain Cement Floor Finish	71	sq.m.									
1021(1)	Stucco Cement Finish	136	sq.m.									
1021(1)	Polished Concrete Finish	544	sq.m.									
1021(2)	Pathwalk with Broom Concrete Finish	415	sq.m.									
D.3 Metal Wo												
1047(1)	Structural Steel, Roof Framing (PCA Side)	9,652	kg									
	Structural Steel, Roof Framing (QMC Side)	9,198	kg									
	Railing, PWD Ramp (PCA Side)	97	l.m.									
1051(6)	Railing, PWD Ramp (Underpass)	308	l.m.									
1051(6)	Railing, Stairs	191	l.m.									
D.4 Carpentry	and Joinery Works											
1003(1)e1	Ceiling, Metal Frame, MR Gypsum Board	448	sq.m.									
1003(2)b1	Double Wall, 8mm, Metal Frame, Fiber Cement Board	42	sq.m.									
1010(2)a	Doors, Flush	6	sq.m.									
D.5 Site Deve	lopment Works											
807(6)	Decorative Pedestal	4	piece									
807(6)	Memorial Monument Plaque	1	piece									
D.6 Finishing	Works											
1012(5)	Tempered Glass, 6mm	514	sq.m.									
630(2)	Artificial Turf Grass	32	sq.m.									
1018(3)	Granite Tiles	821	sq.m.									
1018(3)	Natural Marble	23	sq.m.									
1026(1)	Pebble Washout Finish	99	sq.m.									
	Varnishing and Other Related Works		-									
1032(1)a	Painting Works, Masonry / Concrete	1,559	sq.m.									
1032(1)b	Painting Works, Wood	530	sq.m.									
1032(1)c	Painting Works, Steel	158	sq.m.									
	TOTAL OF PART D											
PART E	PLUMBING / SANITARY WORKS											
E.1 Sewerage												
	75mm Ø x 6m B.I. Pipe, Schedule 40	19	piece									
	75mm Ø Check Valve, Flanged	6	piece									
	75mm Ø B.I. 90° Elbow, Welded	22	piece									
	mping System		picce									
1201(4)a	Sump Pump	2	set									
1201(4)a 1201(4)b	Elevator Pit Pump	4	set									
1201(4)0	TOTAL OF PART E	7	361									
I	I U I AL OF PARI E											

ITEM CODE		LOUISHTITY	LINIT	ESTIMATED DIRECT	MAKK-	MARK-UP IN %		AL MARK-UP	VAT	TOTAL INDIRECT	TOTAL COST	LINUT COST
	DESCRIPTION	QUANTITY	UNIT	COST	OCM	PROFIT	%	VALUE	VAI	COST	TOTAL COST	UNIT COST
PART F	ELECTRICAL WORKS											
F.1 Conduit, Boxes and Fittings												
1100	110mmØ PVC Pipe	10	piece									
1100 (2) a	15mmØ IMC Pipe	210	piece									
1100 (2) c	25mmØ IMC Pipe	22	piece									
1100 (2) d	32mmØ IMC Pipe	5	piece									
1100 (2) e	40mmØ IMC Pipe	12	piece									
1100 (2) f	50mmØ IMC Pipe	3	piece									
1100 (2) g	65mmØ IMC Pipe	47	piece									
1100 (2) i	90mmØ IMC Pipe	4	piece									
1100	110mmØ PVC Elbow	2	piece									
1100	15mmØ IMC Elbow	50	piece									
1100	25mmØ IMC Elbow	12	piece									
1100	32mmØ IMC Elbow	2	piece									
1100	40mmØ IMC Elbow	4	piece									
1100	50mmØ IMC Elbow	2	piece									
1100	65mmØ IMC Elbow	6	piece									
1100	90mmØ IMC Elbow	1	piece									
1100	100mm x 100mm Metal Junction Box with Cover	168	set									
1100	50mm x 100mm Metal Utility Box	12	set									
F.2 Wires and	Wiring Devices											
1101	3.5mm² THHN Wire and 2.0mm² TW Wire	1,260	l.m.									
1101	5.5mm² THHN Wire and 3.5mm² TW Wire	60	l.m.									
1101	8.0mm² THHN Wire and 5.5mm² TW Wire	126	l.m.									
1101	14mm ² THHN Wire and 8.0mm ² TW Wire	72	l.m.									
1101	30mm ² THHN Wire and 8.0mm ² TW Wire	45	l.m.									
1101	38mm² THHN Wire and 14mm² TW Wire	108	l.m.									
1101	60mm ² THHN Wire and 22mm ² TW Wire	27	l.m.									
1101	125mm² THHN Wire and 30mm² TW Wire	423	l.m.									
1101	250mm² THHN Wire and 50mm² TW Wire	126	l.m.									
1101	Switch with Plate and Cover, One-Gang	2	piece									
	Switch with Plate and Cover, Two-Gang	3	piece									
1101	Switch with Plate and Cover, Three-Gang	1	piece									
1101	Outlet with Grounding, One-Gang	6	piece									
1101	Emergency Light, Twin-Head	6	piece									

ITEM CODE	DESCRIPTION	QUANTITY	UNIT	ESTIMATED DIRECT	MARK	-UP IN %	TOT	AL MARK-UP	VAT	TOTAL INDIRECT	TOTAL COST	UNIT COST
I I EW CODE	DESCRIPTION	QUANTITY	UNIT	COST	ОСМ	PROFIT	%	VALUE	VAI	COST	TOTAL COST	UNIT COST
F.3 Panelboa	rd with Main and Branch Breakers											
1102	MCB, 400AT, 3P	1	set									
1102	MDP, 400AT, 3P	1	set									
1102	PCA-MDP, 125AT, 3P	1	set									
1102	QMC-MDP, 200AT, 3P	1	set									
1102	PCA-LPP, 40AT, 3P	1	set									
1102	QMC-LPP, 40AT, 3P	1	set									
1102	PCA-MPP, 100AT, 3P	1	set									
1102	QMC-MPP, 150AT, 3P	1	set									
1102	ECB, 40AT, 2P	2	set									
1102	ECB, 60AT, 3P	2	set									
1102	ECB, 125AT, 3P	1	set									
F.4 Lighting I	Fixtures and Lamps											
1103(1)	150mm Ø Round Recessed Pinlight with 9W LED Bulb	113	set									
1103(1)	150mm Ø Round Surface Pinlight with 9W LED Bulb	40	set									
1103(1)	1 x 18w LED, Dust Proof Cover, with Complete accessories, Surface Mounted Type	15	set									
1103(1)	Grounding System	15	set									
1111	Reinforced Concrete Pole (Service Entrance)	1	set									
	TOTAL OF PART F											
PART G	MECHANICAL WORKS											
G.1 Ventilatin	ng System											
1200 (14) a1	560mm x 400mm Rectangular G.I. Duct	18	l.m.									
	770mm x 400mm Rectangular G.I. Duct	24	l.m.									
1200 (14) a3	980mm x 400mm Rectangular G.I. Duct	44	l.m.									
	Round Diffuser	8	рс									
	Exhaust Air Grille	1	рс									
1200 (14) d	Inline Tubular Centrifugal Exhaust Fan	1	unit									
,	TOTAL OF PART G											
	TOTAL OF PART III											
	GRAND TOTAL											

Section IX. Checklist of Technical and Financial Documents

Notes on the Checklist of Technical and Financial Documents

The prescribed documents in the checklist are mandatory to be submitted in the Bid, but shall be subject to the following:

- a. GPPB Resolution No. 09-2020 on the efficient procurement measures during a State of Calamity or other similar issuances that shall allow the use of alternate documents in lieu of the mandated requirements; or
- b. any subsequent GPPB issuances adjusting the documentary requirements after the effectivity of the adoption of the PBDs.

The BAC shall be checking the submitted documents of each Bidder against this checklist to ascertain if they are all present, using a non-discretionary "pass/fail" criterion pursuant to Section 30 of the 2016 revised IRR of RA No. 9184.

Checklist of Technical and Financial Documents

I. TECHNICAL COMPONENT ENVELOPE

Class "A" Documents

Leg	al Do	ocuments
	(a)	Valid PhilGEPS Registration Certificate (Platinum Membership) (all pages);
	. ,	and
	(b)	Registration certificate from Securities and Exchange Commission (SEC), Department of Trade and Industry (DTI) for sole proprietorship, or Cooperative Development Authority (CDA) for cooperatives or its equivalent document;
		<u>and</u>
	(c)	Mayor's or Business permit issued by the city or municipality where the principal place of business of the prospective bidder is located, or the equivalent document for Exclusive Economic Zones or Areas;
		and
	(e)	Tax clearance per E.O. No. 398, s. 2005, as finally reviewed and approved by the Bureau of Internal Revenue (BIR).
Тес	chnica	ul Documents
	(f)	Statement of the prospective bidder of all its ongoing government and private
		contracts, including contracts awarded but not yet started, if any, whether similar or not similar in nature and complexity to the contract to be bid (please see attached prescribed forms required by the QC – BAC for Infrastructure and Consultancy);
_	()	and
	(g)	Statement of the bidder's Single Largest Completed Contract (SLCC) similar to the contract to be bid, except under conditions provided under the rules with an attached Notice of Award, Notice to Proceed, Contract and Certificate of Acceptance (please see attached prescribed form required by the QC – BAC for Infrastructure and
		Consultancy); and
	(h)	Philippine Contractors Accreditation Board (PCAB) License;
		<u>or</u>
		Special PCAB License in case of Joint Ventures;
		<u>and</u> registration for the type and cost of the contract to be bid; <u>and</u>
	(i)	Original copy of Bid Security. If in the form of a Surety Bond, submit also a
		certification issued by the Insurance Commission;
		<u>or</u>
		Original copy of Notarized Bid Securing Declaration; and
	(j)	Project Requirements, which shall include the following:
		a. Organizational chart for the contract to be bid;
		b. List of contractor's key personnel (e.g., Project Manager, Project Engineers,
		Materials Engineers, and Foremen), to be assigned to the contract to be bid,
		with their complete qualification and experience data (please see attached
		prescribed form required by the QC - BAC for Infrastructure and
		Consultancy);
		c. List of contractor's major equipment units, which are owned, leased,
		and/or under purchase agreements, supported by proof of ownership or certification of availability of equipment from the equipment lessor/vendor for

the duration of the project, as the case may be (please see attached prescribed form required by the QC – BAC for Infrastructure and Consultancy); and Original duly signed Omnibus Sworn Statement (OSS); □ (k) and if applicable, Original Notarized Secretary's Certificate in case of a corporation, partnership, or cooperative; or Original Special Power of Attorney of all members of the joint venture giving full power and authority to its officer to sign the OSS and do acts to represent the Bidder. Additional Technical Requirements: Certificate of Site Inspection or Affidavit of Site Inspection as part of Omnibus Sworn Statement Affidavit of Undertaking for Key Personnel and Equipment (please see attached prescribed form required by the QC – BAC for Infrastructure and Consultancy) Equipment Utilization Schedule Manpower Schedule Construction Schedule and S-Curve **PERT-CMP** Construction Methods □ • Financial Documents The prospective bidder's audited financial statements, showing, among others, the \square (1) prospective bidder's total and current assets and liabilities, stamped "received" by the BIR or its duly accredited and authorized institutions, for the preceding calendar year which should not be earlier than two (2) years from the date of bid submission; and The prospective bidder's computation of Net Financial Contracting Capacity (NFCC) П (m) (please see attached prescribed form required by the QC – BAC for Infrastructure and Consultancy). Class "B" Documents

If applicable, duly signed joint venture agreement (JVA) in accordance with RA No. \square (n) 4566 and its IRR in case the joint venture is already in existence;

duly notarized statements from all the potential joint venture partners stating that they will enter into and abide by the provisions of the JVA in the instance that the bid is successful.

II. FINANCIAL COMPONENT ENVELOPE

(o) Original of duly signed and accomplished Financial Bid Form; and

Other documentary requirements under RA No. 9184

- Original of duly signed Bid Prices in the Bill of Quantities; and (p)
- Duly accomplished Detailed Estimates Form, including a summary sheet indicating (q) the unit prices of construction materials, labor rates, and equipment rentals used in coming up with the Bid; and
- Cash Flow by Quarter. (r)

Bid Form for the Procurement of Infrastructure Projects

[shall be submitted with the Bid]

BID FORM	
Date : _ Project Identification No. : _	

To: [name and address of Procuring Entity]

Having examined the Philippine Bidding Documents (PBDs) including the Supplemental or Bid Bulletin Numbers *[insert numbers]*, the receipt of which is hereby duly acknowledged, we, the undersigned, declare that:

- a. We have no reservation to the PBDs, including the Supplemental or Bid Bulletins, for the Procurement Project: [insert name of contract];
- b. We offer to execute the Works for this Contract in accordance with the PBDs;
- c. The total price of our Bid in words and figures, excluding any discounts offered below is: [insert information];
- d. The discounts offered and the methodology for their application are: [insert information];
- e. The total bid price includes the cost of all taxes, such as, but not limited to: [specify the applicable taxes, e.g. (i) value added tax (VAT), (ii) income tax, (iii) local taxes, and (iv) other fiscal levies and duties], which are itemized herein and reflected in the detailed estimates,
- f. Our Bid shall be valid within the a period stated in the PBDs, and it shall remain binding upon us at any time before the expiration of that period;
- g. If our Bid is accepted, we commit to obtain a Performance Security in the amount of [insert percentage amount] percent of the Contract Price for the due performance of the Contract, or a Performance Securing Declaration in lieu of the the allowable forms of Performance Security, subject to the terms and conditions of issued GPPB guidelines¹ for this purpose;
- h. We are not participating, as Bidders, in more than one Bid in this bidding process, other than alternative offers in accordance with the Bidding Documents;
- We understand that this Bid, together with your written acceptance thereof included in your notification of award, shall constitute a binding contract between us, until a formal Contract is prepared and executed; and
- j. We understand that you are not bound to accept the Lowest Calculated Bid or any other Bid that you may receive.

-

¹ currently based on GPPB Resolution No. 09-20^^

- k. We likewise certify/confirm that the undersigned, is the duly authorized representative of the bidder, and granted full power and authority to do, execute and perform any and all acts necessary to participate, submit the bid, and to sign and execute the ensuing contract for the [Name of Project] of the [Name of the Procuring Entity].
- I. We acknowledge that failure to sign each and every page of this Bid Form, including the Bill of Quantities, shall be a ground for the rejection of our bid.

Name:	
Legal Capacity:	
Signature:	
Duly authorized to sign the Bid for and behalf of:	
Date:	

Bid Securing Declaration Form

[shall be submitted with the Bid if bidder opts to provide this form of bid security]

REPUBLIC OF THE PHILIPPINES)	
CITY OF	_) S.S.

BID SECURING DECLARATION Project Identification No.: [Insert number]

To: [Insert name and address of the Procuring Entity]

I/We, the undersigned, declare that:

- 1. I/We understand that, according to your conditions, bids must be supported by a Bid Security, which may be in the form of a Bid Securing Declaration.
- 2. I/We accept that: (a) I/we will be automatically disqualified from bidding for any procurement contract with any procuring entity for a period of two (2) years upon receipt of your Blacklisting Order; and, (b) I/we will pay the applicable fine provided under Section 6 of the Guidelines on the Use of Bid Securing Declaration, within fifteen (15) days from receipt of the written demand by the procuring entity for the commission of acts resulting to the enforcement of the bid securing declaration under Sections 23.1(b), 34.2, 40.1 and 69.1, except 69.1(f),of the IRR of RA No. 9184; without prejudice to other legal action the government may undertake.
- 3. I/We understand that this Bid Securing Declaration shall cease to be valid on the following circumstances:
 - a. Upon expiration of the bid validity period, or any extension thereof pursuant to your request;
 - b. I am/we are declared ineligible or post-disqualified upon receipt of your notice to such effect, and (i) I/we failed to timely file a request for reconsideration or (ii) I/we filed a waiver to avail of said right; and
 - c. I am/we are declared the bidder with the Lowest Calculated Responsive Bid, and I/we have furnished the performance security and signed the Contract.

IN WITNESS WHEREOF, I/We have hereunto set my/our hand/s this _____ day of [month] [year] at [place of execution].

[Insert NAME OF BIDDER OR ITS AUTHORIZED REPRESENTATIVE]
[Insert signatory's legal capacity]
Affiant

[Jurat]

[Format shall be based on the latest Rules on Notarial Practice]

GPPB Resolution No. 16-2020, dated 16 September 2020

Omnibus Sworn Statement (Revised)

[shall be submitted with the Bid]

REPUBLIC OF THE PHILIPPINES)	
CITY/MUNICIPALITY OF) S.S.	

AFFIDAVIT

- I, [Name of Affiant], of legal age, [Civil Status], [Nationality], and residing at [Address of Affiant], after having been duly sworn in accordance with law, do hereby depose and state that:
- 1. [Select one, delete the other:]

[If a sole proprietorship:] I am the sole proprietor or authorized representative of [Name of Bidder] with office address at [address of Bidder];

[If a partnership, corporation, cooperative, or joint venture:] I am the duly authorized and designated representative of [Name of Bidder] with office address at [address of Bidder];

2. [Select one, delete the other:]

[If a sole proprietorship:] As the owner and sole proprietor, or authorized representative of [Name of Bidder], I have full power and authority to do, execute and perform any and all acts necessary to participate, submit the bid, and to sign and execute the ensuing contract for [Name of the Project] of the [Name of the Procuring Entity], as shown in the attached duly notarized Special Power of Attorney;

[If a partnership, corporation, cooperative, or joint venture:] I am granted full power and authority to do, execute and perform any and all acts necessary to participate, submit the bid, and to sign and execute the ensuing contract for [Name of the Project] of the [Name of the Procuring Entity], as shown in the attached [state title of attached document showing proof of authorization (e.g., duly notarized Secretary's Certificate, Board/Partnership Resolution, or Special Power of Attorney, whichever is applicable;)];

- 3. [Name of Bidder] is not "blacklisted" or barred from bidding by the Government of the Philippines or any of its agencies, offices, corporations, or Local Government Units, foreign government/foreign or international financing institution whose blacklisting rules have been recognized by the Government Procurement Policy Board, by itself or by relation, membership, association, affiliation, or controlling interest with another blacklisted person or entity as defined and provided for in the Uniform Guidelines on Blacklisting;
- 4. Each of the documents submitted in satisfaction of the bidding requirements is an authentic copy of the original, complete, and all statements and information provided therein are true and correct;
- 5. [Name of Bidder] is authorizing the Head of the Procuring Entity or its duly authorized representative(s) to verify all the documents submitted;
- 6. [Select one, delete the rest:]

[If a sole proprietorship:] The owner or sole proprietor is not related to the Head of the Procuring Entity, Procurement Agent if engaged, members of the Bids and Awards Committee (BAC), the Technical Working Group, and the BAC Secretariat, the head of the Project Management Office or the end-user unit, and the project consultants by consanguinity or affinity up to the third civil degree;

[If a partnership or cooperative:] None of the officers and members of [Name of Bidder] is related to the Head of the Procuring Entity, Procurement Agent if engaged, members of the Bids and Awards Committee (BAC), the Technical Working Group, and the BAC Secretariat, the head of the Project Management Office or the end-user unit, and the project consultants by consanguinity or affinity up to the third civil degree;

[If a corporation or joint venture:] None of the officers, directors, and controlling stockholders of [Name of Bidder] is related to the Head of the Procuring Entity, Procurement Agent if engaged, members of the Bids and Awards Committee (BAC), the Technical Working Group, and the BAC Secretariat, the head of the Project Management Office or the end-user unit, and the project consultants by consanguinity or affinity up to the third civil degree;

- 7. [Name of Bidder] complies with existing labor laws and standards; and
- 8. [Name of Bidder] is aware of and has undertaken the responsibilities as a Bidder in compliance with the Philippine Bidding Documents, which includes:
 - a. Carefully examining all of the Bidding Documents;
 - b. Acknowledging all conditions, local or otherwise, affecting the implementation of the Contract:
 - c. Making an estimate of the facilities available and needed for the contract to be bid, if any; and
 - d. Inquiring or securing Supplemental/Bid Bulletin(s) issued for the [Name of the Project].
- 9. [Name of Bidder] did not give or pay directly or indirectly, any commission, amount, fee, or any form of consideration, pecuniary or otherwise, to any person or official, personnel or representative of the government in relation to any procurement project or activity.
- 10. In case advance payment was made or given, failure to perform or deliver any of the obligations and undertakings in the contract shall be sufficient grounds to constitute criminal liability for Swindling (Estafa) or the commission of fraud with unfaithfulness or abuse of confidence through misappropriating or converting any payment received by a person or entity under an obligation involving the duty to deliver certain goods or services, to the prejudice of the public and the government of the Philippines pursuant to Article 315 of Act No. 3815 s. 1930, as amended, or the Revised Penal Code.

	Revised Pe	enal Code.									
		that the project lans and prog		completed	l in accor	dance	and con	gruency	with the	е	
IN —		WHEREOF , _, Philippines.	I have	hereunto	set my	hand	this	day of	,	20	at
				[Inse	ert NAME [Insert]	REPI	RESENT			RIZED)

[Jurat]
[Format shall be based on the latest Rules on Notarial Practice]

Contract Agreement Form for the Procurement of Infrastructure Projects (Revised)

[not required to be submitted with the Bid, but it shall be submitted within ten (10) days after receiving the Notice of Award]

CONTRACT AGREEMENT

THIS AGREEMENT, made this [insert date] day of [insert month], [insert year] between [name and address of PROCURING ENTITY] (hereinafter called the "Entity") and [name and address of Contractor] (hereinafter called the "Contractor").

WHEREAS, the Entity is desirous that the Contractor execute [name and identification number of contract] (hereinafter called "the Works") and the Entity has accepted the Bid for [contract price in words and figures in specified currency] by the Contractor for the execution and completion of such Works and the remedying of any defects therein.

NOW THIS AGREEMENT WITNESSETH AS FOLLOWS:

- 1. In this Agreement, words and expressions shall have the same meanings as are respectively assigned to them in the Conditions of Contract hereinafter referred to.
- 2. The following documents as required by the 2016 revised Implementing Rules and Regulations of Republic Act No. 9184 shall be deemed to form and be read and construed as part of this Agreement, *viz*.:
 - a. Philippine Bidding Documents (PBDs);
 - i. Drawings/Plans;
 - ii. Specifications;
 - iii. Bill of Quantities:
 - iv. General and Special Conditions of Contract;
 - v. Supplemental or Bid Bulletins, if any;
 - **b.** Winning bidder's bid, including the Eligibility requirements, Technical and Financial Proposals, and all other documents or statements submitted;

Bid form, including all the documents/statements contained in the Bidder's bidding envelopes, as annexes, and all other documents submitted (e.g., Bidder's response to request for clarifications on the bid), including corrections to the bid, if any, resulting from the Procuring Entity's bid evaluation;

- c. Performance Security;
- d. Notice of Award of Contract and the Bidder's conforme thereto; and
- e. Other contract documents that may be required by existing laws and/or the Procuring Entity concerned in the PBDs. Winning bidder agrees that additional contract documents or information prescribed by the GPPB that are subsequently required for submission after the contract execution, such as the Notice to Proceed, Variation Orders, and Warranty Security, shall likewise form part of the Contract.

- 3. In consideration for the sum of [total contract price in words and figures] or such other sums as may be ascertained, [Named of the bidder] agrees to [state the object of the contract] in accordance with his/her/its Bid.
- The [Name of the procuring entity] agrees to pay the above-mentioned sum in accordance with the terms of the Bidding.

IN WITNESS whereof the parties thereto have caused this Agreement to be executed the day and year first before written.

[Insert Name and Signature]

[Insert Name and Signature]

[Insert Signatory's Legal Capacity] [Insert Signatory's Legal Capacity]

for:

for:

[Insert Procuring Entity]

[Insert Name of Supplier]

Acknowledgment

[Format shall be based on the latest Rules on Notarial Practice]

PROJECT TITLE	TOTAL STATE OF THE		WHERE DESCRIPTION WAS SAFFORDED.		CONTRACTOR'S ROLE (NOLI CONTRACTOR, SUBCONTRACTOR,	TOTAL		CONTRACT	PERCENTAGE		
(Name of the Contract) Co & EXACT PROJECT LOCATION		MATURE OF WORK	MATHRESINA IVI and PERCENTAGE OF PARTIC PATION	CONTRACT VALUE AT AWARD	COMPLETION or ESTEMATED COMPLETION TIME	VALUE AT COMPLETION IF APPLICABLE	ACTUAL ACCOMPUSHWENT	PLANNED ACCOMPUSIONENT	VALUE OF OUTSTANDING WORKS (IN PRP)		
							1				
									TOTAL AMOUNT		

PHOTOCOPY	ADDITIONAL	FORMS,	IF NECESSARY

a tiffe on			Page
------------	--	--	------

LIST OF ALL AWARDED BUT NOT YET STARTED GOVERNMENT AND PRIVATE CONTRACTS OF THE BIDDER NAME OF CONTRACTOR: PROJECT TITLE: _____ ROLE OF BIDDER IN THE CONTRACT SOLE CONTRACT PRICE DATE OF SCHEDULED MAJOR SCOPE OF WORKS & DATE NAME AND ADDRESS PROJECT TITLE & EXACT LOCATION CONTRACTOR / SUB-COMPLETION STARTED (PHP) AS AWARDED OF PROJECT OWNER CONTRACTOR/PARTNER IN A TOTAL AMOUNT OF CONTRACT (Php)

PHOTOCOPY ADDITIONAL FORMS, IF NECESSARY

Page___of___

PROJECT TITLE (Name of the Contract) EXACT PROJECT LOCATION	DATE OF CONTRACT	CONTRACT	PROJECT OWNER & POSTAL ADDRESS	NATURE OF WORK	CONTRACTOR'S ROLE SOLE CONTRACTOR, SUSCOMMENCEOR, PURITHER IN A JUL and PERCENTAGE OF PARTICIPATION	TOTAL CONTRACT VALUE AT AWARD	DATE OF COMPLETION OF ESTIMATED COMPLETIONTIME	TOTAL CONTRACT VALUE AT COMPLETION IF APPLICABLE
					THINGS			

PHOTOCOPY ADDITIONAL FORMS, IF NECESSARY

LIST OF MAJOR EQUIPMENT TO BE USED FOR THE PROJECT NAME OF CONTRACTOR: PROJECT TITLE: STATUS OF PRESENT LOCATION YEAR AVAILABILITY TYPE DESCRIPTION / CAPACITY SERIAL NO. (SPECIFIC ADDRESS) ACQUIRED (OWNED/LEASED)

Pame	of	

A. LIST OF KEY CONSTRUCTION PERSONNEL TO BE ASSIGNED TO THE PROJECT

NAME OF CONTRACTOR:			
PROJECT TITLE:			

NAME	POSITION	AGE	EDUCATIONAL ATTAINMENT	TYPE OF CONSTRUCTION EXPERIENCE	NO.OF YEARS WITH THE CONTRACTOR	PROFESSION	PRC NO

PHOTOCOPY	ADDITIONAL.	FORMS.	IF NECESSARY

Page	ôť
1.00	

COMPUTATION OF NET FINANCIAL CONTRACTING CAPACITY (NFCC)

NAME OF BIDDER:						
	CURRENT	ASSETS*		PHP		
	(LESS) CU	RRENT LIABILITIES*	(LESS)	PHP -		
	NETWORT	TH.		PHP		
	NETWORT	'H x 15	x 15	PHP		
	(LESS) VALUE OF ALL OUTSTAN CONTRACTS**		(LESS)	PHP -		
		UE OF ALL AWARDED BUT NOT YET CONTRACTS AS OF DATE**	(LESS)	PHP		
	NET FINA	ANCIAL CONTRACTING CAPACITY		PHP		
	NOTES:	 CURRENT ASSETS AND LIABILITIES PRECEDING CALENDAR YEAR SUB 			D FINANCIAL STA	ATEMENT FOR THE
		 BASED ON LIST OF ON-GOING AN SUBMITTED 	D AWRDE	D BUT NO	T YEY STARTED C	CONTRACTS

REPUBLIC OF THE PHILIPPINES)	
1	S. S.

AFFIDAVIT OF UNDERTAKING

	L_					, of legal	age, I	ilipino,	IOFFICE	ER OR F	REPRESE	NTATIV	Œ
_								•					
with of												al	fter
having l	been di	aly swe	orn to	in accord	dance w	ith law, h	iereby	voluntar	y depose	and state	et;		
									of Bidde and Resolu		to 6	execute !	this
	That _	INa	me of	Bidder]	_bidd	ing for th	e (Nar	ne of Pro	ject)				
	the equ	iipmer	at to be	use and	i the ke	and the second second	nel to b	The second section is	f Bidder] shall exclu				
									foregoing bidding of		2000 TO 1000		
				OF, The		unto sign	ed my	name be	low this _		_day of_		_
	AFFIA	NTFL	RTHE	RSAYE	THNA	UGHT.							
									Affiant				
	SUBS	CRIBE	D AN	D SWO	RN TO	BEFOR	Е МЕ		day of _				_
affiant	exhib	iting		me h		e.						issued	at
Doc. No		1											
Page No		*											
Book No Series o		*											
0.000	- Control						-	No	tary Public	ė.			

